UNITED STATES BANKRUPTCY COURT

| _ | DISTRICT | OF Delaware |
|--|--|---|
| In Re. Zosano Pharma Corporation | \$ \$ \$ | Case No. <u>22-10506</u> |
| Debtor(s) | | ☐ Jointly Administered |
| Monthly Operating Repor | rt | Chapter 11 |
| Reporting Period Ended: 11/30/2022 | | Petition Date: <u>06/01/2022</u> |
| Months Pending: 6 | | Industry Classification: 3 2 5 4 |
| Reporting Method: | Accrual Basis | Cash Basis |
| Debtor's Full-Time Employees (current) |): | 0 |
| Debtor's Full-Time Employees (as of da | te of order for relief): | 15 |
| Statement of cash receipts and of | lisbursements mmary and detail of the asset | on a non-consolidated basis for each debtor) s, liabilities and equity (net worth) or deficit |
| Schedule of payments to profes Schedule of payments to insider All bank statements and bank re Description of the assets sold or | rs econciliations for the reportin | |

STATEMENT: This Periodic Report is associated with an open bankruptcy case; therefo § 1320.4(a)(2) applies.



| Par | rt 1: Cash Receipts and Disbursements | Current Month | Cumulative |
|----------|--|----------------------|---------------|
| a. | Cash balance beginning of month | \$4,807,440 | |
| b. | Total receipts (net of transfers between accounts) | \$1 | \$1,429,877 |
| c. | Total disbursements (net of transfers between accounts) | \$255,483 | \$2,605,364 |
| d. | Cash balance end of month (a+b-c) | \$4,551,958 | |
| e. | Disbursements made by third party for the benefit of the estate | \$0 | \$0 |
| f. | Total disbursements for quarterly fee calculation (c+e) | \$255,483 | \$2,605,364 |
| | rt 2: Asset and Liability Status of generally applicable to Individual Debtors. See Instructions.) | Current Month | |
| a. | Accounts receivable (total net of allowance) | \$0 | |
| b. | Accounts receivable over 90 days outstanding (net of allowance) | \$0 | |
| c. | Inventory (Book • Market Other (attach explanation)) | \$0 | |
| d | Total current assets | \$4,916,065 | |
| e. | Total assets | \$5,073,512 | |
| f. | Postpetition payables (excluding taxes) | \$541,430 | |
| g. | Postpetition payables past due (excluding taxes) | \$312,854 | |
| h. | Postpetition taxes payable | \$0 | |
| i. | Postpetition taxes pay able Postpetition taxes past due | \$0 | |
| | Total postpetition debt (f+h) | \$541,430 | |
| j. 1- | Prepetition secured debt | \$0 | |
| k. | | | |
| l. | Prepetition priority debt | \$18,147 | |
| m. | Prepetition unsecured debt | \$11,528,639 | |
| n. | Total liabilities (debt) (j+k+l+m) | \$12,088,216 | |
| о. | Ending equity/net worth (e-n) | \$-7,014,704 | |
| Pa | rt 3: Assets Sold or Transferred | Current Month | Cumulative |
| a. | Total cash sales price for assets sold/transferred outside the ordinary | 0.2 | \$2,050 |
| b. | course of business Total payments to third parties incident to assets being sold/transferred | \$0 | \$2,950 |
| 0. | outside the ordinary course of business | \$0 | \$0 |
| c. | Net cash proceeds from assets sold/transferred outside the ordinary course of business (a-b) | \$0 | \$2,950 |
| Par | rt 4: Income Statement (Statement of Operations) | Current Month | Cumulative |
| | ot generally applicable to Individual Debtors. See Instructions.) | | |
| a. | Gross income/sales (net of returns and allowances) | \$0 | |
| b. | Cost of goods sold (inclusive of depreciation, if applicable) | \$0 | |
| c. | Gross profit (a-b) | \$0 | |
| d. | Selling expenses | \$0 | |
| e. | General and administrative expenses | \$42,394 | |
| f. | Other expenses | \$7,627 | |
| g. | Depreciation and/or amortization (not included in 4b) | \$0 | |
| h. | Interest | \$-1 | |
| i. | Taxes (local, state, and federal) | \$0 | |
| j. | Reorganization items | \$85,562 | |
| k. | Profit (loss) | \$-135,582 | \$-16,974,579 |

| | | | Approved Current Month | Approved Cumulative | Paid Current Month | Paid Cumulative |
|--------|---|------------------------|---------------------------|---------------------|-----------------------|--------------------|
| Debto | r's professional fees & expenses (bankr | uptcy) Aggregate Total | \$0 | \$0 | \$208,673 | \$1,249,81 |
| Itemiz | ed Breakdown by Firm | | | | | |
| | Firm Name | Role | | | | |
| i | Kurtzman Carson Consultants I | Other | \$0 | \$0 | \$208,673 | \$627,42 |
| ii | Greenberg Traurig, LLP | Lead Counsel | \$0 | \$0 | \$0 | \$458,16 |
| iii | SierraConstellation Partners LL | Financial Professional | \$0 | \$0 | \$0 | \$164,22 |
| iv | | | | | | |
| v | | | | | | |
| vi | | | | | | |
| vii | | | | | | |
| viii | | | | | | |
| ix | | | | | | |
| X | | | | | | |
| xi | | | | | | |
| xii | | | | | | |
| xiii | | | | | | |
| xiv | | | | | | |
| xv | | | | | | |
| xvi | | | | | | |
| xvii | | | | | | |
| xviii | | | | | | |
| xix | | | | | | |
| XX | | | | | | |
| xxi | | | | | | |
| xxii | | | | | | |
| xxiii | | | | | | |
| xxiv | | | | | | |
| xxv | | | | | | |
| xxvi | | | | | | |
| xxvii | | | | | | |
| xxviii | i | | | | | |
| xxix | | | | | | |
| xxx | | | | | | |
| xxxi | | | | | | |
| xxxii | | | | | | |
| xxxii | i | | | | | |
| xxxiv | 7 | | | | | |
| xxxv | | | | | | |
| xxxvi | i | | | | | |

| xxxvii | | | |
|---------------|--|--|--|
| xxxvii | | | |
| xxxix | | | |
| xl | | | |
| xli | | | |
| xlii | | | |
| xliii | | | |
| xliv | | | |
| xlv | | | |
| xlvi | | | |
| xlvii | | | |
| xlviii | | | |
| xlix | | | |
| 1 | | | |
| li | | | |
| lii | | | |
| liii | | | |
| liv | | | |
| lv | | | |
| lvi | | | |
| lvii | | | |
| lviii | | | |
| lix | | | |
| lx | | | |
| lxi | | | |
| lxii | | | |
| lxiii | | | |
| lxiv | | | |
| lxv | | | |
| lxvi | | | |
| lxvii | | | |
| lxviii | | | |
| lxix | | | |
| lxx | | | |
| | | | |
| lxxi lxxii | | | |
| | | | |
| lxxiii | | | |
| lxxiv | | | |
| lxxv | | | |
| lxxvi | | | |
| lxxvii | | | |
| lxxvii | | | |

Case 22-10506-JKS Doc 340 Filed 03/14/23 Page 5 of 12 Debtor's Name Zosano Pharma Corporation Case No. 22-10506 lxxix lxxx lxxxi lxxxii lxxxii lxxxiv lxxxv lxxxv: lxxxv lxxxv lxxxix хc xci xcii xciii xciv xcv xcvi xcvii xcviii xcix c ci Approved Paid Current Paid Approved Current Month Cumulative Month Cumulative \$0 \$0 \$0 \$2,617 b. Debtor's professional fees & expenses (nonbankruptcy) Aggregate Total Itemized Breakdown by Firm Firm Name Role BPM LLP Financial Professional \$0 \$0 \$0 \$2,617 ii iii iv vi vii viii

x xi xii xiii xiv

| | | T | 1 |
|--------|--|-------|---|
| xv | | | |
| xvi | | | |
| xvii | | | |
| xviii | | | |
| xix | | | |
| xx | | | |
| xxi | | | |
| xxii | | | |
| xxiii | | | |
| xxiv | | | |
| xxv | | | |
| xxvi | | | |
| xxvii | | | |
| xxviii | | | |
| xxix | | | |
| xxx | | | |
| xxxi | | | |
| xxxii | | | |
| xxxiii | | | |
| xxxiv | | | |
| xxxv | | | |
| xxxvi | | | |
| xxxvii | | | |
| xxxvii | | | |
| xxxix | | | |
| xl | | | |
| xli | | | |
| xlii | | | |
| xliii | | | |
| xliv | | | |
| | | | |
| xlv | | | |
| xlvi | | | |
| xlvii | | | |
| xlviii | | | |
| xlix | | | |
| 1 | | | |
| li | | | |
| lii | | | |
| liii | | | |
| liv | | | |
| lv | | | |
| lvi | | | |

| lvii | | | |
|------------------|--|------|--|
| lviii | | | |
| lix | | | |
| lx | | | |
| lxi | | | |
| lxii | | | |
| lxiii | | | |
| lxiv | | | |
| lxv | | | |
| lxvi | | | |
| lxvii | | | |
| lxviii | | | |
| lxix | | | |
| lxx | | | |
| lxxi | | | |
| lxxii | | | |
| lxxiii | | | |
| lxxiv | | | |
| lxxv | | | |
| lxxvi | | | |
| lxxvii | | | |
| lxxvii | | | |
| lxxix | | | |
| lxxx | | | |
| lxxxi | | | |
| | | | |
| lxxxii lxxxii | | | |
| | | | |
| lxxxiv | | | |
| lxxxv | | | |
| lxxxvi | | | |
| lxxxvi | | | |
| lxxxvi | | | |
| lxxxix | | | |
| xc | | | |
| xci | | | |
| xcii | | | |
| xciii | | | |
| xciv | | | |
| xcv | | | |
| xcvi | | | |
| xcvii | | | |
| xcviii | | | |


Case 22-10506-JKS Doc 340 Filed 03/14/23 Page 8 of 12

| Debtor's | s Name | Zosano Pharma Corporation | | Case No. 22-10506 | | | | | | |
|----------|--------|----------------------------------|--------------------|-------------------|-----|-----|-----|--|--|--|
| | | | | | | | | | | |
| | xcix | | | | | | | | | |
| | c | | | | | | | | | |
| c. | All pr | ofessional fees and expenses (de | btor & committees) | \$0 | \$0 | \$0 | \$0 | | | |


| Pa | art 6: Postpetition Taxes | Cur | rent Month | Cumulative |
|----|---|--------------|--------------|--------------------------|
| a. | Postpetition income taxes accrued (local, state, and federal) | | \$0 | \$0 |
| b. | Postpetition income taxes paid (local, state, and federal) | | \$0 | \$0 |
| c. | Postpetition employer payroll taxes accrued | | \$0 | \$0 |
| d. | Postpetition employer payroll taxes paid | | \$0 | \$27,143 |
| e. | Postpetition property taxes paid | | \$0 | \$0 |
| f. | Postpetition other taxes accrued (local, state, and federal) | | \$0 | \$0 |
| g. | Postpetition other taxes paid (local, state, and federal) | | \$0 | \$0 |
| Pa | art 7: Questionnaire - During this reporting period: | | | |
| a. | Were any payments made on prepetition debt? (if yes, see Instruc | tions) Yes (| No 💿 | |
| b. | Were any payments made outside the ordinary course of business without court approval? (if yes, see Instructions) | Yes 🔿 | No 💿 | |
| c. | Were any payments made to or on behalf of insiders? | Yes • | No 🔿 | |
| d. | Are you current on postpetition tax return filings? | Yes • | No 🔿 | |
| e. | Are you current on postpetition estimated tax payments? | Yes • | No 🔘 | |
| f. | Were all trust fund taxes remitted on a current basis? | Yes • | No 🔿 | |
| g. | Was there any postpetition borrowing, other than trade credit? (if yes, see Instructions) | Yes 🔿 | No 💿 | |
| h. | Were all payments made to or on behalf of professionals approved the court? | I by Yes • | No O N/A O | |
| i. | Do you have: Worker's compensation insurance? | Yes 🔿 | No 💿 | |
| | If yes, are your premiums current? | Yes 🔿 | No (N/A ((| if no, see Instructions) |
| | Casualty/property insurance? | Yes 🔿 | No 💿 | |
| | If yes, are your premiums current? | Yes 🔿 | No (N/A ((| if no, see Instructions) |
| | General liability insurance? | Yes 🔿 | No 💿 | |
| | If yes, are your premiums current? | Yes 🔿 | No (N/A ((| if no, see Instructions) |
| j. | Has a plan of reorganization been filed with the court? | Yes • | No 🔘 | |
| k. | Has a disclosure statement been filed with the court? | Yes • | No C | |
| 1. | Are you current with quarterly U.S. Trustee fees as set forth under 28 U.S.C. § 1930? | Yes • | No C | |

Case 22-10506-JKS Doc 340 Filed 03/14/23 Page 9 of 12


| Deb | tor's Name Zosano Pharma Corporation | Case No. | 22-10506 |
|--|---|--|---|
| | | | |
| Par | rt 8: Individual Chapter 11 Debtors (Only) | | |
| a. | Gross income (receipts) from salary and wages | \$0 | |
| b. | Gross income (receipts) from salary and wages Gross income (receipts) from self-employment | \$0 | |
| c. | Gross income from all other sources | \$0 | |
| d. | Total income in the reporting period (a+b+c) | \$0 | |
| e. | Payroll deductions | \$0 | |
| f. | Self-employment related expenses | \$0 | |
| g. | Living expenses | \$0 | |
| h. | All other expenses | \$0 | |
| i. | Total expenses in the reporting period (e+f+g+h) | \$0 | |
| j. | Difference between total income and total expenses (d-i) | \$0 | |
| k. | List the total amount of all postpetition debts that are past due | \$0 | |
| 1. | Are you required to pay any Domestic Support Obligations as defined by 11 U.S.C § 101(14A)? | Yes O No • | |
| m. | If yes, have you made all Domestic Support Obligation payments? | Yes O No N/A • | |
| thr bei is i lav ma Ex Re wv con | S.C. § 1930(a)(6). The United States Trustee will also use this information ough the bankruptcy system, including the likelihood of a plan of reorgang prosecuted in good faith. This information may be disclosed to a bank needed to perform the trustee's or examiner's duties or to the appropriate of enforcement agency when the information indicates a violation or potential for routine purposes. For a discussion of the types of routine disclosus ecutive Office for United States Trustee's systems of records notice, UST cords." See 71 Fed. Reg. 59,818 et seq. (Oct. 11, 2006). A copy of the row.justice.gov/ust/eo/rules_regulations/index.htm. Failure to provide this inversion of your bankruptcy case or other action by the United States Trustee's and that I have been authorized. | nization being confirmed and kruptcy trustee or examiner federal, state, local, regulato ntial violation of law. Other res that may be made, you m Γ-001, "Bankruptcy Case File totice may be obtained at the s information could result in lastee. 11 U.S.C. § 1112(b)(4) | d whether the case is when the information ry, tribal, or foreign disclosures may be may consult the es and Associated of following link: http://the dismissal or exp(F). |
| /s/ Sign | nature of Responsible Party Printe | en Lo d Name of Responsible Party 4/2023 | |
| Titl | e Date | | |




PageOnePartOne




PageOnePartTwo




PageTwoPartOne



PageTwoPartTwo




Bankruptcy1to50




Bankruptcy51to100

NonBankruptcy1to50

NonBankruptcy51to100



PageThree



PageFour

Case 22-10506-JKS Doc 340-1 Filed 03/14/23 Page 1 of 1

Zosano Pharma - Schedule of Payments to Professionals For the Month Ended November 30, 2022

| | | Court Approved (1) | | | | | Paid by Estate | | | | | | |
|---|-------------------------------------|--------------------|----------|------------|-------------------------|----------------|-----------------|-----------------------|-------------------|----------|--------------|---------|-----------------------|
| Name of Professional Role | Date of Retention Retainer Received | Compensation | Expenses | Current Pe | eriod <u>Cumulative</u> | Compensation E | <u>Expenses</u> | Current Period | <u>Cumulative</u> | Compensa | ion Expens | es Curr | ent Period Cumulative |
| Kurtzman Carson Consultants LLC Claims and Noticing Age | nt 6/1/2022 \$ 50,000 | \$ - | \$ - | \$ | - \$ - | \$ - 9 | \$ - | \$ - | \$ 13,260 | \$ 132 | ,116 \$ 76,5 | 57 \$ | 208,673 \$ 627,423 |
| Greenberg Traurig, LLP Counsel to Debtor | 6/1/2022 \$ 491,492 | \$ - | \$ - | \$ | - \$ 458,163 | \$ - 9 | \$ - | \$ - | \$ 458,163 | \$ | - \$ - | \$ | - \$ - |
| SierraConstellation Partners LLC Financial Advisor | 6/1/2022 \$ 165,345 | \$ - | \$ - | \$ | - \$ 164,225 | \$ - 9 | \$ - | \$ - | \$ 164,225 | \$ | - \$ - | \$ | - \$ - |
| BPM LLP Tax Professional | 9/2/2022 \$ - | \$ - | \$ - | \$ | - \$ - | \$ - 9 | \$ - | \$ - | \$ - | \$ | - \$ - | \$ | - \$ 2,617 |

⁽¹⁾ Per the order authorizing rentention of Kurztman Carson Consultants LLC (KCC) as Claims and Noticing Agent (Docket No. 23), the Debtor is authorized to compensate KCC for its services and expenses without the need for KCC to file fee applications or otherwise seek Court approval.

Zosano Pharma Corporation - Monthly Operating Report

Schedule of Cash Receipts and Disbursements

Case No. 22-10506 Reporting Period: July 1st through November 30th, 2022

(\$USD)

| | | Month Ending | | onth Ending | | onth Ending | onth Ending | Month Ending | | | onth Ending | C | umulative |
|--|------------|--------------|----|-------------|----|-------------|-----------------|---------------------|-----------|----|-------------|----|-------------|
| | ϵ | 6/30/2022 | | 7/31/2022 | | 8/31/2022 | 9/30/2022 | /30/2022 10/31/2022 | | - | 11/30/2022 | | Total |
| Cash Flow | | | | | | | | | | | | | |
| Receipts | | | | | | | | | | | | | |
| Receipts | \$ | 147,074 | \$ | 229,207 | \$ | 1,000,004 | \$ 5,008 | \$ | 48,582 | \$ | 1 | \$ | 1,429,877 |
| Operating Disbursements | | | | | | | | | | | | | |
| Payroll | | 314,677 | | 227,404 | | 165,792 | 77,167 | | 19,430 | | 14,981 | | 819,451 |
| Benefits | | 41,852 | | 51,191 | | 13,955 | - | | 60 | | - | | 107,058 |
| Rent | | - | | 186,946 | | - | 300,000 | | - | | - | | 486,946 |
| Utilities | | 4,382 | | 23,136 | | 1,791 | 578 | | 1,252 | | - | | 31,140 |
| Insurance | | - | | 9,389 | | - | - | | - | | - | | 9,389 |
| Taxes | | - | | 204,029 | | 2,682 | 57 | | - | | - | | 206,768 |
| IT and Other Essential Services | | 9,257 | | 22,425 | | 9,512 | 13,608 | | 12,124 | | 9,126 | | 76,052 |
| Board fees | | - | | 70,908 | | 17,178 | 8,333 | | - | | - | | 96,420 |
| Other Operating Disbursements | | 8,124 | | 18,278 | | 2,874 | 919 | | 2,806 | | 5,305 | | 38,306 |
| Total Operating Disbursements | \$ | 378,292 | \$ | 813,707 | \$ | 213,785 | \$ 400,662 | \$ | 35,673 | \$ | 32,518 | \$ | 1,874,635 |
| Operating Cash Flow | \$ | (231,218) | \$ | (584,500) | \$ | 786,219 | \$ (395,654) | \$ | 12,910 | \$ | (32,516) | \$ | (444,759) |
| Cumulative Operating Cash Flow | \$ | (231,218) | \$ | (815,718) | \$ | (29,498) | \$ (425,152) | \$ | (412,242) | \$ | (444,759) | \$ | (444,759) |
| Non-Operating Disbursements | | | | | | | | | | | | | |
| Debtor Counsel | \$ | - | \$ | - | \$ | - | \$ - | \$ | _ | \$ | _ | | - |
| Strategic Process / Debtor Financial Advisor | | - | | - | | - | - | | - | | - | | - |
| United States Trustee | | - | | 250 | | - | 1,263 | | - | | 14,293 | | 15,806 |
| Claims Agent | | - | | - | | 108,709 | 160,684 | | 149,357 | | 208,673 | | 627,423 |
| Other | | - | | - | | - | - | | _ | | - | | - |
| Sales Agent | | - | | 87,500 | | - | - | | - | | - | | 87,500 |
| Contingency | | - | | - | | - | - | | - | | | | - |
| Total Non-Operating Disbursements | \$ | - | \$ | 87,750 | \$ | 108,709 | \$ 161,947 | \$ | 149,357 | \$ | 222,966 | \$ | 730,729 |
| Net Cash Flow | \$ | (231,218) | \$ | (672,250) | \$ | 677,510 | \$ (557,601) | \$ | (136,447) | \$ | (255,482) | \$ | (1,175,488) |
| Cumulative Net Cash Flow | \$ | (231,218) | \$ | (903,468) | \$ | (225,957) | \$ (783,558) | \$ | (920,006) | \$ | (1,175,488) | \$ | (1,175,488) |
| Cash Balance | | | | | | | | | | | | | |
| Beginning Balance | \$ | 5,727,445 | \$ | 5,496,228 | \$ | 4,823,978 | \$ 5,501,488 | \$ | 4,943,887 | \$ | 4,807,440 | | 5,727,445 |
| Net Cash Flow | | (231,218) | | (672,250) | | 677,510 | (557,601) | | (136,447) | | (255,482) | | (1,175,488) |
| Ending Balance | \$ | 5,496,228 | \$ | 4,823,978 | \$ | 5,501,488 | \$ 4,943,887 | \$ | 4,807,440 | \$ | 4,551,958 | \$ | 4,551,958 |
| Restricted Cash | \$ | 457,447 | \$ | 457,447 | \$ | 454,580 | \$ 154,580 | \$ | 154,580 | \$ | 154,580 | \$ | 154,580 |
| Available Cash | \$ | 5,038,780 | \$ | 4,366,530 | \$ | 5,046,908 | \$ 4,789,307 | \$ | 4,652,860 | \$ | 4,397,378 | \$ | 4,397,378 |
| | - | • | | • • | - | | | | | | • • | | |



Balance Sheet

12/22/2022

05:26:47

0.00

(451,891.46)

(11,572,297.37)

| | USD |
|---|-----------------|
| Report Analysis Code | 11-2022 Closing |
| | Balance |
| Assets | |
| Current assets | |
| Cash and cash equivalents | 4 0 40 770 05 |
| 10012 Cash, SVB ZPC Checking | 4,342,772.25 |
| 10013 Cash, SVB (IGOE Admin) | 51,738.09 |
| 20220 Supplier PIP Account | (2,556.17) |
| TOTAL Cash and cash equivalents | 4,391,954.17 |
| Inventory | |
| 12100 Raw Material Inventory | 967,435.52 |
| 12199 Pre-Launch Inv-Reserve | (967,435.52) |
| TOTAL Inventory | 0.00 |
| Prepaid expenses and other current assets | |
| 11160 Accounts Rec - Other | 261,148.43 |
| 13111 Short-Term Deposits | 0.00 |
| 13131 Prepaid Exp, Insurance | 0.00 |
| 13181 Prepaid Expenses, Other | 114,312.34 |
| 13182 Prepaid Software - ST | 99,293.26 |
| 14000 Other Current Assets | 49,356.70 |
| TOTAL Prepaid expenses and other current assets | 524,110.73 |
| TOTAL Current assets | 4,916,064.90 |
| Restricted cash | |
| Restricted cash | |
| 10120 Restricted Cash | 157,447.48 |
| TOTAL Restricted cash | 157,447.48 |
| TOTAL Restricted cash | 157,447.48 |
| Property and equipment, net | |
| Property and equipment | |
| 16211 Manufacturing Equipment | 11,572,297.37 |
| 16221 MFG Equip, Tools/Dies | 3,515,445.03 |
| 16311 Furniture & Fixtures | 98,901.70 |
| 16411 Office Equipment | 45,736.00 |
| 16413 Office Equipment - Lease | 24,604.00 |
| 16511 Laboratory Equipment | 1,374,574.67 |
| 16611 Computer Equipment | 135,398.04 |
| 16652 Computers - Leased | 18,712.89 |
| 16711 Software | 34,436.38 |
| 16811 Leasehold Improvements | 18,074,362.00 |
| 40040 5: 14 4 015 | |

16912 Fixed Assets CIP

16915 Fixed Assets Clearing

16916 Mfg Equip - Clearing

| 16017 MfgTools/Dios. Closving | (0.545.445.40) |
|--|-----------------|
| 16917 MfgTools/Dies - Clearing 16918 Furn & Fixt - Clearing | (3,515,445.13) |
| | (98,901.70) |
| 16919 Lab Equip - Clearing | (1,374,574.67) |
| 16920 Comptr Equip - Clearing TOTAL Property and equipment | (135,398.04) |
| Accumulated depreciation | 17,745,959.71 |
| · | (0.040.460.67) |
| 17211 Accum Depr, MFG Equip | (9,848,160.67) |
| 17221 Accum Depr, Tools/Dies 17311 Accum Depr, Furn & Fixt | (1,593,344.98) |
| | (45,209.26) |
| 17411 Accum Depr, Office Equip | (45,736.00) |
| 17413 Accum Depr, OE - Leased | (24,604.00) |
| 17511 Accum Depr, Lab Equip | (998,161.83) |
| 17611 Accum Depr, Comp Equip | (115,760.18) |
| 17652 Accum Depr. Comp - Lease | (18,712.89) |
| 17711 Accum Depr, Software | (33,787.85) |
| 17811 Accum Depr, LH Improv | (17,761,858.25) |
| 17915 Accum Depr, Clearing | 138,739.12 |
| 17916 AccDep MfgEqu - Clearing | 9,848,160.67 |
| 17917 AccDep Tool/Die-Clearing | 1,593,344.98 |
| 17918 AccDep Furn/Fix - Cleari | 45,209.26 |
| 17919 AccDep LabEquip-Clearing | 998,161.83 |
| 17920 AccDep Comptr - Clearing | 115,760.18 |
| TOTAL Accumulated depreciation | (17,745,959.87) |
| TOTAL Property and equipment, net | (0.16) |
| Operating lease right-of-use asset | |
| Operating lease right-of-use asset | |
| 18000 Op. Lease ROU Assets | 0.00 |
| TOTAL Operating lease right-of-use asset | 0.00 |
| TOTAL Operating lease right-of-use asset | 0.00 |
| Deferred tax assets | |
| Deferred tax assets | |
| 19910 Deferred Tax Asset | 39,380,141.00 |
| 19911 Def. Tax Asset Allowance | (38,458,373.00) |
| 19912 Deferred tax liability | (921,768.00) |
| TOTAL Deferred tax assets | 0.00 |
| TOTAL Deferred tax assets | 0.00 |
| TOTAL Assets | 5,073,512.22 |
| Liabilities & Equity | |
| Liabilities | |
| Current liabilities | |
| Accounts payable | |
| 20100 Accounts Payable (Trade) | 6,212,252.43 |
| 20120 AP - Unvouchered/Adj | 248,993.79 |
| 20130 AP Unvouchered | 0.00 |
| 20200 Uninvoiced Recpt - Inv | (0.01) |
| TOTAL Accounts payable | 6,461,246.21 |
| Accrued compensation | |
| | |

| 21110 Vacation Liability | 92,060.95 | |
|---|------------------|--|
| 21130 Flex Contrib - Current | 0.00 | |
| 21140 Voluntary Life Insurance | 0.00 | |
| 21150 Payroll Clearing | 0.00 | |
| TOTAL Accrued compensation | 92,060.95 | |
| Build-to-suit obligation, current portion | | |
| 29216 Trinity Credit Line | 0.00 | |
| TOTAL Build-to-suit obligation, current portion | 0.00 | |
| Operating lease liabilities, current portion | | |
| 22200 Operating Lease Liab-ST | 1,671,759.09 | |
| TOTAL Operating lease liabilities, current portion | 1,671,759.09 | |
| Other accrued liabilities | | |
| 20180 Miscellaneous Accrual | 744,671.63 | |
| 23200 Other ST Liability | 1,071,935.48 | |
| 25110 Legal - Accrual | 33,557.75 | |
| 25130 Use Tax Payable (CA) | 0.00 | |
| TOTAL Other accrued liabilities | 1,850,164.86 | |
| TOTAL Current liabilities | 10,075,231.11 | |
| Operating Lease Liabilities, long -term portion | | |
| 29230 Operating Lease Liab-LT | 2,012,985.09 | |
| TOTAL Operating Lease Liabilities, long -term portion | 2,012,985.09 | |
| Other long-term liabilities | | |
| TOTAL Other long-term liabilities | 0.00 | |
| Deferred rent | 0.00 | |
| TOTAL Deferred rent | 0.00 | |
| TOTAL Liabilities Equity | 12,088,216.20 | |
| Preferred stock | | |
| TOTAL Preferred stock | 0.00 | |
| Common stock | | |
| 31200 Common Stock (Par) | 490.23 | |
| TOTAL Common stock | 490.23 | |
| Additional paid In capital | | |
| 31111 APIC, Common | 306,711,014.06 | |
| 32213 APIC, Warrant | 1,438,718.34 | |
| 32223 Issuance Costs, Common | (12,822,167.57) | |
| 32233 Iss Costs, Common (IPO) | (5,895,000.97) | |
| 32251 Realized (Gain) Loss | 120,309,803.89 | |
| 32255 Unrealized FX Loss | (9,600.11) | |
| TOTAL Additional paid In capital | 409,732,767.64 | |
| Accumulated deficit | | |
| 39121 Retained Earnings CY | (54,633,203.21) | |
| 39123 Retained Earnings | (362,114,758.64) | |
| TOTAL Accumulated deficit | (416,747,961.85) | |
| Accumulated other comprehensive (income) loss | 2.22 | |
| TOTAL Accumulated other comprehensive (income) loss | 0.00 | |
| Suspense | | |

Case 22-10506-JKS Doc 340-3 Filed 03/14/23 Page 4 of 4

0.00

TOTAL Suspense TOTAL Equity (7,014,703.98) 5,073,512.22 TOTAL Liabilities & Equity

ZOSANO PHARMA CORPORATION STATEMENT OF OPERATIONS (in thousands)

| | Month of November 30, 2022 (unaudited) | | Cumulative Post-Petition (unaudited) | |
|--|---|----------|--------------------------------------|----------|
| Service revenue | | | | |
| | \$ | - | \$ | (6) |
| Operating expenses: | | | | |
| Cost of service revenue | | - | | 20 |
| Research and development | | 8 | | 2,291 |
| General and administrative | | 128 | | 6,190 |
| Loss on impairment of assets | | | | - |
| Total operating expenses | | 136 | · | 8,501 |
| Loss from operations | | (136) | | (8,507) |
| Other income (expense): | | | | |
| Interest income | | 0 | | 1 |
| Interest expense | | - | | 0 |
| Other income (expense), net | | - | | (8,469) |
| Loss before provision for income taxes | | (136) | | (16,974) |
| Provision for income taxes | | <u>-</u> | | - |
| Net loss | | (136) | | (16,974) |