UNITED STATES BANKRUPTCY COURT

FOR THE DISTRICT OF DELAWARE

In Re. VILLAGE ROADSHOW ENTERTA GROUP (BVI) LIMITED	AINMENT §	Case No. 25-10502
Debtor(s)	§	Lead Case No. <u>25-10475</u>
Debioi(s)	8	
Monthly Operating Report		Chapter 11
Reporting Period Ended: 03/31/2025		Petition Date: 03/17/2025
Months Pending: 0		Industry Classification: 5 1 2 1
Reporting Method: Acc	rual Basis 💿	Cash Basis O
Debtor's Full-Time Employees (current):		0
Debtor's Full-Time Employees (as of date of orc	ler for relief)	0
 ✓ Statement of cash receipts and disburser ✓ Balance sheet containing the summary a ✓ Statement of operations (profit or loss statement of capital aging ✓ Postpetition liabilities aging ✓ Statement of capital assets ✓ Schedule of payments to professionals ✓ Schedule of payments to insiders ✓ All bank statements and bank reconcilia 	and detail of the assets tatement)	s, liabilities and equity (net worth) or deficit
Description of the assets sold or transfer	red and the terms of t	he sale or transfer Joseph Mulvihill
Signature of Responsible Party		Printed Name of Responsible Party
04/23/2025 Date		1000 North King Street Wilmington, Delaware 19801

STATEMENT: This Periodic Report is associated with an open bankruptcy case; therefore \$ 1320.4(a)(2) applies.



Address

Case 25-10475-TMH Doc 269 Filed 04/23/25 Page 2 of 30

Debtor's Name VILLAGE ROADSHOW ENTERTAINMENT GROUP (BVI) LIMITED

Pa	rt 1: Cash Receipts and Disbursements	Current Month	Cumulative
a.	Cash balance beginning of month	\$46,966	
b.	Total receipts (net of transfers between accounts)	\$37	\$37
c.	Total disbursements (net of transfers between accounts)	\$2	\$2
d.	Cash balance end of month (a+b-c)	\$47,001	
e.	Disbursements made by third party for the benefit of the estate	\$0	\$0
f.	Total disbursements for quarterly fee calculation (c+e)	\$2	\$2
	rt 2: Asset and Liability Status of generally applicable to Individual Debtors. See Instructions.)	Current Month	
a.	Accounts receivable (total net of allowance)	\$0	
b.	Accounts receivable over 90 days outstanding (net of allowance)	\$0	
c.	Inventory (Book • Market Other (attach explanation))		
d	Total current assets	\$1,379,866	
e.	Total assets	\$647,933,520	
f.	Postpetition payables (excluding taxes)	\$1,211,495	
g.	Postpetition payables past due (excluding taxes)	\$0	
h.	Postpetition taxes payable	\$0	
i.	Postpetition taxes payable Postpetition taxes past due		
	Total postpetition debt (f+h)	\$1,211,495	
J.			
k.	Prepetition secured debt	\$164,909,916	
l.	Prepetition priority debt	\$0	
m.	Prepetition unsecured debt	\$234,710,341	
n.	Total liabilities (debt) (j+k+l+m)	\$400,831,752	
0.	Ending equity/net worth (e-n)	\$247,101,768	
Pa	rt 3: Assets Sold or Transferred	Current Month	Cumulative
a.	Total cash sales price for assets sold/transferred outside the ordinary course of business	\$0	\$0
b.	Total payments to third parties incident to assets being sold/transferred		Ψ0
	outside the ordinary course of business	\$0	\$0
c.	Net cash proceeds from assets sold/transferred outside the ordinary course of business (a-b)	\$0	\$0
Pa	rt 4: Income Statement (Statement of Operations)	Current Month	Cumulative
	ot generally applicable to Individual Debtors. See Instructions.)		
	Gross income/sales (net of returns and allowances)	\$0	_
a.	Gross meome, saies (net or returns and anowances)	<u> </u>	
a. b.	Cost of goods sold (inclusive of depreciation, if applicable)	\$0	
			
b.	Cost of goods sold (inclusive of depreciation, if applicable)	\$0	
b. c.	Cost of goods sold (inclusive of depreciation, if applicable) Gross profit (a-b)	\$0 \$0	
b. c. d.	Cost of goods sold (inclusive of depreciation, if applicable) Gross profit (a-b) Selling expenses	\$0 \$0 \$0	
b. c. d. e.	Cost of goods sold (inclusive of depreciation, if applicable) Gross profit (a-b) Selling expenses General and administrative expenses	\$0 \$0 \$0 \$213,802	
b.c.d.e.f.	Cost of goods sold (inclusive of depreciation, if applicable) Gross profit (a-b) Selling expenses General and administrative expenses Other expenses	\$0 \$0 \$0 \$213,802 \$0	
b.c.d.e.f.	Cost of goods sold (inclusive of depreciation, if applicable) Gross profit (a-b) Selling expenses General and administrative expenses Other expenses Depreciation and/or amortization (not included in 4b)	\$0 \$0 \$0 \$213,802 \$0 \$0	
b.c.d.e.f.g.h.	Cost of goods sold (inclusive of depreciation, if applicable) Gross profit (a-b) Selling expenses General and administrative expenses Other expenses Depreciation and/or amortization (not included in 4b) Interest	\$0 \$0 \$0 \$213,802 \$0 \$0 \$280,900	

			Approved Current Month	Approved Cumulative	Paid Current Month	Paid Cumulativ
Debto	r's professional fees & expenses (ba	inkruptcy) Aggregate Total				
Itemiz	ed Breakdown by Firm					<u>'</u>
	Firm Name	Role				
i						
ii						
iii						
iv						
v						
vi						
vii						
viii						
ix						
X						
xi						
xii						
xiii						
xiv						
xv						
xvi						
xvii						
xviii						
xix						
XX						
xxi						
xxii						
xxiii						
xxiv						
xxv						
xxvi						
xxvii						
xxvii	i					
xxix						
xxx						
xxxi						
xxxii						
xxxii	i					
xxxiv	,					
xxxv						
xxxvi						1

Case 25-10475-TMH Doc 269 Filed 04/23/25 Page 4 of 30

Debtor's Name VILLAGE ROADSHOW ENTERTAINMENT GROUP (BVI) LIMITED

xxxvii				
xxxvii				
xxxix				
xl				
xli				
xlii				
xliii				
xliv				
xlv				
xlvi				
xlvii				
xlviii				
xlix				
1				
li				
lii				
liii				
liv				
lv				
lvi				
lvii lviii	-			
	-			
lix				
lx				
lxi				
lxii				
lxiii				
lxiv				
lxv				
lxvi				
lxvii				
lxviii				
lxix				
lxx				
lxxi				
lxxii				
lxxiii				
lxxiv				
lxxv				
lxxvi				
lxxvii				
lxxvii				

Case 25-10475-TMH Doc 269 Filed 04/23/25 Page 5 of 30

Debtor's Name VILLAGE ROADSHOW ENTERTAINMENT GROUP (BVI) LIMITED

1	xxix			
1	xxx			
1	xxxi			
	xxxii			
1	xxxii			
1	xxxiv			
1	xxxv			
1	xxxvi			
1	xxxvi			
1	xxxvi			
1	xxxix			
3	cc			
>	cci			
3	ccii			
>	ciii			
3	cciv			
3	cev			
3	cevi			
3	cevii			
2	ceviii			
2	ccix			
c	;			
C	ri			
		•		

				Approved Current Month	Approved Cumulative	Paid Current Month	Paid Cumulative
b.	Debto	or's professional fees & expe	nses (nonbankruptcy) Aggregate Total				
	Itemiz	Itemized Breakdown by Firm					
		Firm Name	Role				
	i						
	ii						
	iii						
	iv						
	v						
	vi						
	vii						
	viii						
	ix						
	X						
	xi						
	xii						
	xiii						
	xiv						

Case 25-10475-TMH Doc 269 Filed 04/23/25 Page 6 of 30

Debtor's Name VILLAGE ROADSHOW ENTERTAINMENT GROUP (BVI) LIMITED

xv	 		
xvi			
xvii			
xviii			
xix			
xx			
xxi			
xxii			
xxiii			
xxiv			
xxv			
xxvi			
xxvii			
xxviii			
xxix			
xxx			
xxxi			
xxxii			
xxxiii			
xxxiv			
xxxv			
xxxvi			
xxxvii			
xxxvii			
xxxix			
xl			
xli			
xlii			
xliii			
xliv			
xlv			
xlvi			-
xlvii			-
xlviii			
xlix			
1			
li e			
lii			
liii			
liv			
lv			
lvi			

Case 25-10475-TMH Doc 269 Filed 04/23/25 Page 7 of 30

Debtor's Name VILLAGE ROADSHOW ENTERTAINMENT GROUP (BVI) LIMITED

lvii			
lviii			
lix			
lx			
lxi			
lxii			
lxiii			
lxiv			
lxv			
lxvi			
lxvii			
lxviii			
lxix			
lxx			
lxxi			
lxxii			
lxxiii			
lxxiv			
lxxv			
lxxvi			
			
lxxvii			
lxxvii			
lxxix			
lxxx			
lxxxi			
lxxxii			
lxxxii			
lxxxiv			
lxxxv			
lxxxvi			
lxxxvi			
lxxxvi			
lxxxix			
хс			
xci			
xcii			
xciii			
xciv			
xcv			
xcvi			
xcvii			
xcviii			

Case 25-10475-TMH Doc 269 Filed 04/23/25 Page 8 of 30

Debtor's Name VILLAGE ROADSHOW ENTERTAINMENT GROUP (BVI) LIMITED

O	NT.	25 10502	
Case	• INO	25-10502	

	xcix				
	c				
c.	All pr	ofessional fees and expenses (de	btor & committees)		

Pa	rt 6: Postpetition Taxes	Curre	ent Month	Cumulative
a.	Postpetition income taxes accrued (local, state, and federal)		\$0	\$0
b.	Postpetition income taxes paid (local, state, and federal)		\$0	\$0
c.	Postpetition employer payroll taxes accrued		\$0	\$0
d.	Postpetition employer payroll taxes paid		\$0	\$0
e.	Postpetition property taxes paid		\$0	\$0
f.	Postpetition other taxes accrued (local, state, and federal)		\$0	\$0
g.	Postpetition other taxes paid (local, state, and federal)		\$1	\$1
Pa	rt 7: Questionnaire - During this reporting period:			
a.	Were any payments made on prepetition debt? (if yes, see Instructions)	Yes •	No 🔿	
b.	Were any payments made outside the ordinary course of business without court approval? (if yes, see Instructions)	Yes 🔿	No 💿	
c.	Were any payments made to or on behalf of insiders?	Yes 🔿	No 💿	
d.	Are you current on postpetition tax return filings?	Yes •	No 🔘	
e.	Are you current on postpetition estimated tax payments?	Yes •	No 🔘	
f.	Were all trust fund taxes remitted on a current basis?	Yes •	No 🔘	
g.	Was there any postpetition borrowing, other than trade credit? (if yes, see Instructions)	Yes •	No 🔿	
h.	Were all payments made to or on behalf of professionals approved by the court?	Yes 🔿	No O N/A •	
i.	Do you have: Worker's compensation insurance?	Yes 🔘	No 💿	
	If yes, are your premiums current?	Yes 🔿	No O N/A •	(if no, see Instructions)
	Casualty/property insurance?	Yes 🔿	No 💿	
	If yes, are your premiums current?	Yes 🔘	No O N/A •	(if no, see Instructions)
	General liability insurance?	Yes 🔘	No 💿	
	If yes, are your premiums current?	Yes 🔘	No O N/A •	(if no, see Instructions)
j.	Has a plan of reorganization been filed with the court?	Yes 🔘	No 💿	
k.	Has a disclosure statement been filed with the court?	Yes 🔘	No 💿	
1.	Are you current with quarterly U.S. Trustee fees as set forth under 28 U.S.C. § 1930?	Yes •	No C	

Case 25-10475-TMH Doc 269 Filed 04/23/25 Page 9 of 30

Debtor's Name VILLAGE ROADSHOW ENTERTAINMENT GROUP
(BVI) LIMITED

Case No. 25-10502


	(2 + 1) 21111122	
Par	t 8: Individual Chapter 11 Debtors (Only)	
a.	Gross income (receipts) from salary and wages	\$0
b.	Gross income (receipts) from self-employment	\$0
c.	Gross income from all other sources	
d.	Total income in the reporting period (a+b+c)	\$0
e.	Payroll deductions	\$0
f.	Self-employment related expenses	\$0
g.	Living expenses	
h.	All other expenses	\$0
i.	Total expenses in the reporting period (e+f+g+h)	\$0
j.	Difference between total income and total expenses (d-i)	\$0
k.	List the total amount of all postpetition debts that are past due	\$0
1.	Are you required to pay any Domestic Support Obligations as defined by 11 U.S.C § 101(14A)?	Yes \(\cap \) No (
m.	If yes, have you made all Domestic Support Obligation payments?	Yes O No N/A •
U.S throbein is n law mad Exe www con	704, 1106, and 1107. The United States Trustee will use this information. C. § 1930(a)(6). The United States Trustee will also use this information of the bankruptcy system, including the likelihood of a plan of reorgang prosecuted in good faith. This information may be disclosed to a baseded to perform the trustee's or examiner's duties or to the appropriate enforcement agency when the information indicates a violation or poted for routine purposes. For a discussion of the types of routine disclosus occutive Office for United States Trustee's systems of records notice, US cords." See 71 Fed. Reg. 59,818 et seq. (Oct. 11, 2006). A copy of the w.justice.gov/ust/eo/rules_regulations/index.htm. Failure to provide the version of your bankruptcy case or other action by the United States Trustee's under penalty of perjury that the foregoing Monthly Commentation are true and correct and that I have been authorized.	ion to evaluate a chapter 11 debtor's progress anization being confirmed and whether the case is inkruptcy trustee or examiner when the information federal, state, local, regulatory, tribal, or foreign ential violation of law. Other disclosures may be ares that may be made, you may consult the T-001, "Bankruptcy Case Files and Associated notice may be obtained at the following link: http://is information could result in the dismissal or rustee. 11 U.S.C. § 1112(b)(4)(F).
		th Maib ed Name of Responsible Party

04/23/2025


Date

Chief Restructuring Officer


Title




PageOnePartOn




PageOnePartTwo



PageTwoPartOne



PageTwoPartTwo




Bankruptcy1to50


Bankruptcy51to100

NonBankruptcy1to50

NonBankruptcy51to100



PageThree



PageFour

VILLAGE ROADSHOW ENTERTAINMENT GROUP Listing of Debtor Bank Accounts Book Balance as of March 31, 2025

Bank Name	Account Name	Account #	Debtor Entity Name	Balance
City National Bank	Checking Account	XXXXX5179	Village Roadshow Entertainment Group USA Inc.	405,20
City National Bank	Payroll Account	XXXXX5187	Village Roadshow Entertainment Group USA Inc.	66,83
City National Bank	Checking Account	XXXXX5209	Village Roadshow Pictures Entertainment Inc.	
City National Bank	Checking Account	XXXXX5217	Village Roadshow Productions Inc.	
City National Bank	Checking Account	XXXXX4465	VREG Wonka IP Global LLC	96
Australia & New Zealand Banking Group	Checking Account	XXXXX9842	Village Roadshow Film Administration Management Pty Ltd	80,20
Australia & New Zealand Banking Group	Checking Account	XXXXXXXXXXXX0001	Village Roadshow Entertainment Group (BVI) Limited	47,00
U.S. Bank	VREG Group A Concentration Account	XXXXX0000	Village Roadshow Films (BVI) Limited	6,336,86
	·		Village Roadshow Films North America Inc.	2,846,76
			Village Roadshow Films Global Inc.	2,26
			Village Roadshow VS Films LLC	, -
			Total	9,185,89
U.S. Bank	VREG Group A Film Reserve Account	XXXXX0001	Village Roadshow Films (BVI) Limited	2,200,00
olo: balik	The Group AT IIII Reserve Account	700000001	Village Roadshow Films North America Inc.	
			Village Roadshow Films Global Inc.	
			Village Roadshow VS Films LLC	
			Total	
U.S. Bank	VREG Group A Appraisal Reserve Account	XXXXX0002	Village Roadshow Films (BVI) Limited	
U.S. Balik	VREG Group A Appraisal Reserve Account	***************************************		
			Village Roadshow Films North America Inc.	
			Village Roadshow Films Global Inc.	
			Village Roadshow VS Films LLC	
			Total	
U.S. Bank	VREG Group A Securitization Equity Account	XXXXX0003	Village Roadshow Films (BVI) Limited	
			Village Roadshow Films North America Inc.	
			Village Roadshow Films Global Inc.	
			Village Roadshow VS Films LLC	
			Total	
U.S. Bank	VREG Group A Senior Expense Reserve Account	XXXXX0004	Village Roadshow Films (BVI) Limited	
			Village Roadshow Films North America Inc.	
			Village Roadshow Films Global Inc.	
			Village Roadshow VS Films LLC	
			Total	
U.S. Bank	VREG Group A Operating Expense Reserve Account	XXXXX0005	Village Roadshow Films (BVI) Limited	6,95
			Village Roadshow Films North America Inc.	7,09
			Village Roadshow Films Global Inc.	95
			Village Roadshow VS Films LLC	1,14
			Total	16,14
U.S. Bank	VRF Film Receipts Account	XXXXX0006	Village Roadshow Films (BVI) Limited	6,614,21
U.S. Bank	VRFNA Film Receipts Account	XXXXX0007	Village Roadshow Films North America Inc.	772,49
U.S. Bank	VRFG Film Receipts Account	XXXXX0007 XXXXXX0008	Village Roadshow Films Global Inc.	772,43
U.S. Bank	Virtual Library Film Receipts Account	XXXXX0008 XXXXX0009	Village Roadshow VS Films LLC	3,845,38
U.S. Bank	VREG Series 2020-1 Collection Account	XXXXX0009 XXXXXX0010	Village Roadshow Films (BVI) Limited	3,043,30
U.S. Balik	VREG Series 2020-1 Collection Account	XXXXXXXX	0 1,	
			Village Roadshow Films North America Inc.	_
			Village Roadshow Films Global Inc.	
			Village Roadshow VS Films LLC	
			Total	
U.S. Bank	VREG Series 2020-1 Interest Reserve Account	XXXXX0011	Village Roadshow Films (BVI) Limited	2,270,07
			Village Roadshow Films North America Inc.	288,39
			Village Roadshow Films Global Inc.	115,45
			Village Roadshow VS Films LLC	251,88
			Total	2,925,81
U.S. Bank	VREG Series 2020-1 Supplemental Cash Reserve Account	XXXXX0012	Village Roadshow Films (BVI) Limited	
			Village Roadshow Films North America Inc.	
			Village Roadshow Films Global Inc.	
			Village Roadshow VS Films LLC	
			Total	
U.S. Bank	VREG Series 2020-1 Cash Trap Reserve Account	XXXXX0013	Village Roadshow Films (BVI) Limited	
MIIIN		,,,,,,,,,,,,,,,,,,,,,,,,,,,,,,,,,,,,,,,	Village Roadshow Films North America Inc.	
			Village Roadshow Films Global Inc.	
			Village Roadshow VS Films LLC	
		+ ,	Total	
Petty Cash	n/a	n/a	Village Roadshow Entertainment Group USA Inc.	34
Petty Cash	n/a	n/a	Village Roadshow Film Administration Management Pty Ltd	2

(a) (a)

(a)

		Village Roadshow Entertainment Group USA Inc.	VR Zoo Productions Ltd	VREG Funding LLC	VREG IP Global LLC	Village Roadshow Distribution USA Inc.	VREG J2 Global LLC	Village Roadshow Films Global Inc.	VREG MM2 IP Global LLC	VREG OP Global LLC	VREG Production Services Inc.
	MOR Line	(25-10475)	(25-10476)	(25-10477)	(25-10478)	(25-10479)	(25-10480)	(25-10481)	(25-10482)	(25-10483)	(25-10484)
Opening Balance	(a)	43,070		-		-		118,674			-
<u>Receipts</u>											
Film Receipts - Village Share		847	-	-	-	-	-	-	-	-	-
Film Receipts - Non-Village Share (Pass-Through)		1,812	-	-	-	-	-	-	-	-	
Distribution of Film Receipts - Non-Village Share		-	-	-	-	-	-	-	-	-	
DIP Loan Proceeds		500,000	-	-	-	-	-	-	-	-	-
Interest		-	-	-	-	-	-	-	-	-	-
Other		-	-	-	-	-	-	-	-	-	-
Total - Receipts	(b)	502,658	-	-	-	-	-	-	-	-	-
Disbursements (Operating)											
Payroll & Related Costs		(72,390)	-	-	-	-	-	-	-	-	-
Office Expenses		(99)	-	-	-	-	-	-	-	-	-
Insurance		(760)	-	-	-	-	-	-	-	-	-
Taxes		-	-	-	-	-	-	-	-	-	-
Other		(100)	-	-	-	-	-	-	-	-	-
Total - Disbursements (Operating)	(c)	(73,349)	-	-	-	-	-	-	-	-	-
Disbursements (Restructuring/Sale)											
Chief Restructuring Officer (Accordion)		-	-	-	-	-	-	-	-	-	-
Restructuring Counsel (Sheppard Mullin)		-	-	-	-	-	-	-	-	-	-
Delaware Bankruptcy Counsel (Young Conaway)		-	-	-	-	-	-	-	-	-	-
Office of the U.S. Trustee		-	-	-	-	-	-	-	-	-	-
Other			-	-	-	-	-	-	-	-	<u> </u>
Total - Disbursements (Restructuring/Sale)	(c)	-	-	-	-	-	-	-	-	-	-
FX Revaluation	(c)	0	-	-	-	-	-	-	-	-	-
Intercompany Transfers		-	-	-	-	-	-	-	-	-	-
Net Cash Flow		429,309	-	-	-	-	-	-	-	-	-
Clasing Balance	(4)	472 270						118,674			
Closing Balance	(d)	472,379	-	-	-	-	-	118,674	-	-	<u>-</u>

		Village Roadshow Films North America Inc.	VREG Television Inc.	VREG Wonka IP Global LLC	Village Roadshow Pictures Entertainment Inc.	VREG WW IP Global LLC	Village Roadshow Pictures North America Inc.	Village Roadshow VS Films LLC	Village Roadshow Productions Inc.	VR DTE Distribution USA Inc.	VR DTE Productions Limited
	MOR Line	(25-10485)	(25-10486)	(25-10487)	(25-10488)	(25-10489)	(25-10490)	(25-10491)	(25-10492)	(25-10493)	(25-10494)
Opening Balance	(a)	3,609,802	-	963	-	-	-	4,098,413	-	-	-
Receipts											
Film Receipts - Village Share		274,456	-	-	-	-	-	-	-	-	-
Film Receipts - Non-Village Share (Pass-Through)		30,495	-	933,292	-	-		-	-	-	-
Distribution of Film Receipts - Non-Village Share		-	-	(933,292)	-	-	-	-	-	-	-
DIP Loan Proceeds		-	-	-	-	-	-	-	-	-	-
Interest		-	-	-	-	-	-	-	-	-	-
Other		-	-	-	-	-	-	-	-	-	<u>-</u>
Total - Receipts	(b)	304,951	-	-	-	-	-	-	-	-	-
Disbursements (Operating)											
Payroll & Related Costs		-	-	-	-	-	-		-		-
Office Expenses		-	-	-	-	-		-	-	-	-
Insurance		-	-	-	-	-		-	-	-	-
Taxes		-	-	-		-		-		-	-
Other		-	-	-	-	-	-	-	-	-	-
Total - Disbursements (Operating)	(c)	-	-	-	-	-	-	-	-	-	-
Disbursements (Restructuring/Sale)											
Chief Restructuring Officer (Accordion)											
Restructuring Counsel (Sheppard Mullin)		-	-	-	-	-		-	-	-	-
Delaware Bankruptcy Counsel (Young Conaway)											
Office of the U.S. Trustee											
Other											
Total - Disbursements (Restructuring/Sale)	(c)	-	-	-	-	-	-	-	-	-	-
FX Revaluation	(c)	-	-	-	-	-	-		-	-	-
Intercompany Transfers		-	-	-	-	-	-	-	-	-	-
Net Cash Flow		304,951	-	-	-	-	-		-	-	-
Closing Balance	(d)	3,914,753		963				4,098,413			
9	1-7			300				.,, 120			

		VR Funding LLC	VREG Films Ltd	Village Roadshow Film Administration Management P/L	Village Roadshow Distribution Pty Ltd	Village Roadshow Entertainment Group Asia Ltd	Crescent Film Holdings Limited	Village Roadshow Distribution UK Limited	(BVI) Limited	Village Roadshow Productions (BVI) Ltd	VR Zoo Distribution USA Inc.
	MOR Line	(25-10495)	(25-10496)	(25-10497)	(25-10498)	(25-10499)	(25-10500)	(25-10501)	(25-10502)	(25-10503)	(25-10504)
Opening Balance	(a)	-	-	100,671	-	-	-	-	46,966	-	-
<u>Receipts</u>											
Film Receipts - Village Share		-	-	-	-	-	-	-	-	-	-
Film Receipts - Non-Village Share (Pass-Through)		-	-	-	-	-	-	-	167	-	-
Distribution of Film Receipts - Non-Village Share DIP Loan Proceeds		-	-	-	-	-		-	(167)	-	-
Interest		-	-	-	-	-		-	37	-	-
Other		-	-	-	-	-				-	-
Total - Receipts	(b)	-	-	-	-	-			37	-	-
Disbursements (Operating)											
Payroll & Related Costs		-	-	(21,990)	-	-		-	-	-	-
Office Expenses		-	-	-	-	-	-	-	-	-	-
Insurance		-	-	-	-	-	-	-	-	-	-
Taxes		-	-	1,876	-	-	-	-	-	-	-
Other Total - Disbursements (Operating)	(c)		-	(0)					(-)	-	
rotal - Dispursements (Operating)	(C)	-	-	(20,121)	-	-	•	-	(1)	-	-
Disbursements (Restructuring/Sale)											
Chief Restructuring Officer (Accordion)		-	-	-	-	-			-	-	-
Restructuring Counsel (Sheppard Mullin)		-	-	-	-	-	-	-	-	-	-
Delaware Bankruptcy Counsel (Young Conaway)		-	-	-	-	-		-	-	-	-
Office of the U.S. Trustee		-	-	-	-	-	-	-	-	-	-
Other Total - Disbursements (Restructuring/Sale)	(c)				-				-		
Total - Disbursements (Nestructuring/Sale)	(c)	-	-	-	-	-		-	-	-	-
FX Revaluation	(c)	-	-	(319)	-	-		-	-	-	-
Intercompany Transfers		-	-	-	-	-			-		-
Net Cash Flow			-	(20,440)	-	-			36	-	_
Closing Balance	(d)		-	80,231	-	-	-	-	47,001	-	-

		Village Roadshow Distribution (BVI) Limited	Village Roadshow Films (BVI) Limited	VR Films Holdings (BVI) Limited	Village Roadshow Holdings USA Inc.
	MOR Line	(25-10505)	(25-10506)	(25-10507)	(25-10508)
Opening Balance	(a)	-	13,834,490	-	-
Receipts					
Film Receipts - Village Share		-	841,787	-	
Film Receipts - Non-Village Share (Pass-Through)		-	551,828	-	-
Distribution of Film Receipts - Non-Village Share		-	-	-	-
DIP Loan Proceeds		-	-	-	-
Interest		-	-	-	-
Other			-	-	-
Total - Receipts	(b)	-	1,393,615	-	-
Disbursements (Operating)					
Payroll & Related Costs		-	-	-	-
Office Expenses		-	-	-	-
Insurance		-	-	-	-
Taxes		-	-	-	-
Other		-	-	-	-
Total - Disbursements (Operating)	(c)	-	-	-	-
Disbursements (Restructuring/Sale)					
Chief Restructuring Officer (Accordion)		-	-	-	-
Restructuring Counsel (Sheppard Mullin)		-	-	-	-
Delaware Bankruptcy Counsel (Young Conaway)		-	-	-	-
Office of the U.S. Trustee		-	-	-	-
Other		-	-	-	-
Total - Disbursements (Restructuring/Sale)	(c)	-	-	-	-
FX Revaluation	(c)	-	-	-	-
Intercompany Transfers		-	-	-	-
Net Cash Flow			1,393,615	-	-
Closing Balance	(d)		15,228,105		
Clusing balance	(a)		15,228,105		-

		Village Roadshow Entertainment Group USA Inc.	VR Zoo Productions Ltd	VREG Funding LLC	VREG IP Global LLC	Village Roadshow Distribution USA Inc.	VREG J2 Global LLC	Village Roadshow Films Global Inc.	VREG MM2 IP Global LLC	VREG OP Global LLC	VREG Production Services Inc.
	MOR Line	(25-10475)	(25-10476)	(25-10477)	(25-10478)	(25-10479)	(25-10480)	(25-10481)	(25-10482)	(25-10483)	(25-10484)
Current assets											
Trade and other receivables	(a) / (b)	222,255	-	-	-	2,623,263	-	107,080			
Cash and cash equivalents		472,379		-				118,674			
Prepayments and other assets		194,549		-	2,637	3,038	2,637	3,683	2,637	2,637	
Total - Current assets	(d)	889,183	-	-	2,637	2,626,301	2,637	229,437	2,637	2,637	-
Non-current assets											
Motion picture and television production costs			-	-	-		-	1,032,256	-	-	-
Right-of-use assets		-	-	-	-	-	-	-	-	-	-
Investments		41,759,366	-	-	-	-	-	-	-	-	-
Prepayments and other assets		455,082	-	-	-	-	-	-	-	-	-
Debt issuance costs		-	-	-	-	-	-	296,173	-	-	-
Intercompany receivable		125,155,534	-	-	-	-	-	75,882,509	-	-	-
Total - Non-current assets		167,369,982	-	-	-	-	-	77,210,938	-	-	-
Total - Assets	(e)	168,259,165	-	-	2,637	2,626,301	2,637	77,440,375	2,637	2,637	
Current liabilities											
Trade and other payables		2,746,868	_	_	_	_	_	55,943		_	
Other interest bearing liabilities		2,7 10,000	_	_	_	_		1,079,969		_	
Lease liabilities		_	_	_	_	_	_	1,0,0,000		_	
Other		7,410	_	_				310,682	_	_	
Total - Current liabilities		2,754,278	-	-	-	-	-	1,446,593	-	-	-
Non-current liabilities											
Other interest bearing liabilities		-	-	-	-	-	-	7,185,701	-	-	-
Lease liabilities		-	-	-	-	-	-	-	-	-	-
Intercompany payable		243,710,266	2,343	1,600	10,242	33,114,973	24,877	-	71,410	10,242	464,960
Other		-	-	-	-	-	-	-	-	-	-
Total - Non-current liabilities		243,710,266	2,343	1,600	10,242	33,114,973	24,877	7,185,701	71,410	10,242	464,960
Total - Liabilities	(n)	246,464,543	2,343	1,600	10,242	33,114,973	24,877	8,632,294	71,410	10,242	464,960
Equity											
Contributed equity		209,501,826	2	-	-	10	-	90,747,449	-	-	10
Accumulated losses		(299,832,204)	(2,345)	(1,600)	(7,605)		(22,240)	(21,939,368)	(68,773)	(7,605)	(464,970)
Reserves		12,125,000	-	-	-	-	-	-	-	-	
Total - Equity	(o)	(78,205,378)	(2,343)	(1,600)	(7,605)	(30,488,673)	(22,240)	68,808,081	(68,773)	(7,605)	(464,960)
Total - Liabilities and equity		168,259,165	-	-	2,637	2,626,301	2,637	77,440,375	2,637	2,637	

		Village Roadshow Films North America Inc.	VREG Television Inc.	VREG Wonka IP Global LLC	Village Roadshow Pictures Entertainment Inc.	VREG WW IP Global LLC	Village Roadshow Pictures North America Inc.	Village Roadshow VS Films LLC	Village Roadshow Productions Inc.	VR DTE Distribution USA Inc.	VR DTE Productions Limited
	MOR Line	(25-10485)	(25-10486)	(25-10487)	(25-10488)	(25-10489)	(25-10490)	(25-10491)	(25-10492)	(25-10493)	(25-10494)
Current assets											
Trade and other receivables	(a) / (b)	-	-	-	-	-	-	-	-	-	-
Cash and cash equivalents		3,914,753	-	963	-	-	-	4,098,413	-		-
Prepayments and other assets		4,682	-	2,636	4,740	2,637	3,038	3,656	-	-	-
Total - Current assets	(d)	3,919,435	-	3,599	4,740	2,637	3,038	4,102,068	-	-	-
Non-current assets											
Motion picture and television production costs		4,329,507	-	-	-	-	-	17,125,047	-	-	-
Right-of-use assets		-	-	-	-	-	-	-	-	-	-
Investments		74,286,356	-	-	1,000	-	-	-	-	-	-
Prepayments and other assets		-	-	-	-	-	-	-	-	-	-
Debt issuance costs		791,918	-	-	-	-	-	768,399	-	-	-
Intercompany receivable			-	5,418,581	-	-	27,303	-	-	-	-
Total - Non-current assets		79,407,781	-	5,418,581	1,000	-	27,303	17,893,445	-	-	-
Total - Assets	(e)	83,327,216	-	5,422,181	5,740	2,637	30,341	21,995,514	-	-	-
Current liabilities											
Trade and other payables		6,665,337	_	963	_	_	_	123,369	-		_
Other interest bearing liabilities		3,711,984		-				1,815,128	-		
Lease liabilities											
Other		-	-	-	-	-	-	-	-	-	-
Total - Current liabilities		10,377,320	-	963	-	-	-	1,938,497	-	-	-
Non-current liabilities											
Other interest bearing liabilities		17,617,996	-	-	-	-	-	17,009,111	-	-	-
Lease liabilities		-	-	-	-	-	-	-	-	-	-
Intercompany payable		60,088,722	11,782,005	-	16,095,706	10,242	-	1,250,682	110,399	5,702	2,343
Other			-	-	-	-	-	-	-	-	<u> </u>
Total - Non-current liabilities		77,706,717	11,782,005	-	16,095,706	10,242	-	18,259,793	110,399	5,702	2,343
Total - Liabilities	(n)	88,084,038	11,782,005	963	16,095,706	10,242	-	20,198,290	110,399	5,702	2,343
Equity											
Contributed equity		35,062,212	10	-	1,622,853	-	0		1,000	10	2
Accumulated losses		(39,819,034)	(11,782,015)	5,421,218	(17,712,819)	(7,605)	30,341	1,797,224	(111,399)		
Reserves		-	-	-	-	-	-	-	-	-	-
Total - Equity	(o)	(4,756,821)	(11,782,005)	5,421,218	(16,089,966)	(7,605)	30,341	1,797,224	(110,399)	(5,702)	(2,343)
Total - Liabilities and equity		83,327,216		5,422,181	5,740	2,637	30,341	21,995,514			

		VR Funding LLC	VREG Films Ltd	Village Roadshow Film Administration Management P/L	Village Roadshow Distribution Pty Ltd	Village Roadshow Entertainment Group Asia Ltd	Crescent Film Holdings Limited	Village Roadshow Distribution UK Limited	Village Roadshow Entertainment Group (BVI) Limited	Village Roadshow Productions (BVI) Ltd	VR Zoo Distribution USA Inc.
	MOR Line	(25-10495)	(25-10496)	(25-10497)	(25-10498)	(25-10499)	(25-10500)	(25-10501)	(25-10502)	(25-10503)	(25-10504)
Current assets											
Trade and other receivables	(a) / (b)		-	1,150		-	-			-	_
Cash and cash equivalents	(-,, (-,		-	80,231	-		-		47,001	-	
Prepayments and other assets		2,894	-		-	-	3,083	-		9,248	-
Total - Current assets	(d)	2,894	-	100,858	-	-	3,083	-	1,379,866	9,248	-
Non-current assets											
Motion picture and television production costs		-	-	-	-	-	-	-	-	-	-
Right-of-use assets		-	-		-	-	-	-	-	-	-
Investments		35,062,212	-	378,907	-	-	1,072,581	-	135,103,059	4	-
Prepayments and other assets		-	-	-	-	-	-	-	-	-	-
Debt issuance costs		-	-	-	-	-	-	-	-	-	-
Intercompany receivable			1	688,312	-	-	-	-	511,450,595	41,826,214	<u> </u>
Total - Non-current assets		35,062,212	1	1,067,219	-	-	1,072,581	-	646,553,654	41,826,218	-
Total - Assets	(e)	35,065,107	1	1,168,077	-	-	1,075,663	-	647,933,520	41,835,465	-
Current liabilities											
Trade and other payables		-	-	9,614	-	1,677	-	3,619	682,563	-	-
Other interest bearing liabilities		-	-	-	-	-	-	-	31,196,491	-	-
Lease liabilities		-	-	-	-	-	-	-	-	-	-
Other		-	-	88,291	-	433	-	-	-	-	-
Total - Current liabilities		-	-	97,904	-	2,111	-	3,619	31,879,054	-	-
Non-current liabilities											
Other interest bearing liabilities		-	-	-	-	-	-	-	134,242,357	-	-
Lease liabilities		-	-	-	-	-	-	-	-	-	-
Intercompany payable		29,667	-	1,537,379	688,312	21,743,887	24,010,204	-	234,710,341	-	5,702
Other			-	-	-	-	-	-	-	-	-
Total - Non-current liabilities		29,667	-	1,537,379	688,312	21,743,887	24,010,204	-	368,952,698	-	5,702
Total - Liabilities	(n)	29,667	-	1,635,283	688,312	21,745,998	24,010,204	3,619	400,831,752	-	5,702
Equity											
Contributed equity		35,062,212	1	1,108,645	1	10	1,072,580	2	738,692,958	323,031	10
Accumulated losses		(26,773)	-	(1,344,596)	(642,056)	(21,746,008)	(24,007,121)	(3,620)	(519,447,000)	41,512,434	(5,712)
Reserves			-	(231,255)	(46,256)	-		-	27,855,810	-	=
Total - Equity	(o)	35,035,440	1	(467,206)	(688,312)	(21,745,998)	(22,934,541)	(3,619)	247,101,768	41,835,465	(5,702)
Total - Liabilities and equity		35,065,107	1	1,168,077	-	-	1,075,663	<u>-</u>	647,933,520	41,835,465	<u> </u>

		Village Roadshow Distribution (BVI) Limited	Village Roadshow Films (BVI) Limited	VR Films Holdings (BVI) Limited	Village Roadshow Holdings USA Inc.
	MOR Line	(25-10505)	(25-10506)	(25-10507)	(25-10508)
Current assets					
Trade and other receivables	(a) / (b)	14,435,945	310,102	-	-
Cash and cash equivalents		-	15,228,105	-	-
Prepayments and other assets		9,128	10,705	-	-
Total - Current assets	(d)	14,445,073	15,548,911	-	-
Non-current assets					
Motion picture and television production costs		-	7,609,886	-	-
Right-of-use assets		-	-	-	-
Investments		5,001,002	-	5,001,000	36,685,116
Prepayments and other assets		-	-	-	-
Debt issuance costs		-	7,397,049	-	-
Intercompany receivable		194,421,504	-	1	-
Total - Non-current assets		199,422,506	15,006,935	5,001,001	36,685,116
Total - Assets	(e)	213,867,579	30,555,846	5,001,001	36,685,116
Current liabilities					
Trade and other payables		20,998	19,076,960		
Other interest bearing liabilities		-	14,552,911	-	-
Lease liabilities		-	-	-	-
Other		-	620,205	-	-
Total - Current liabilities		20,998	34,250,076	-	-
Non-current liabilities					
Other interest bearing liabilities		-	160,847,807	-	-
Lease liabilities		-	-	-	-
Intercompany payable		2,559,751	371,937,553	-	2,078,401
Other			-	-	
Total - Non-current liabilities		2,559,751	532,785,360	-	2,078,401
Total - Liabilities	(n)	2,580,749	567,035,436	-	2,078,401
Equity					
Contributed equity		844,472	4,998,673	5,001,001	36,735,376
Accumulated losses		210,442,358	(541,478,263)	-	(2,128,661)
Reserves					
Reserves		-	-	-	-
Total - Equity	(o)	211,286,830	(536,479,590)	5,001,001	34,606,715

Case 25-10475-TMH Doc 269 Filed 04/23/25 Page 22 of 30

VILLAGE ROADSHOW ENTERTAINMENT GROUP Schedule of Funds Borrowed Postpetition For the Period 17 March 2025 to 31 March 2025

Date	Description	Debtor Entity Name	Amount
21-Mar-2025	DIP Loan	Village Roadshow Entertainment Group (BVI) Limited	500,000

		Village Roadshow Entertainment Group USA Inc.	VR Zoo Productions Ltd	VREG Funding LLC	VREG IP Global LLC	Village Roadshow Distribution USA Inc.	VREG J2 Global LLC	Village Roadshow Films Global Inc.	VREG MM2 IP Global LLC	VREG OP Global LLC	VREG Production Services Inc.
	MOR Line	(25-10475)	(25-10476)	(25-10477)	(25-10478)	(25-10479)	(25-10480)	(25-10481)	(25-10482)	(25-10483)	(25-10484)
Revenue											
Film distribution		-	-	-	-	-	-	-	-	-	-
Television and streaming		-	-	-	-	-	-	-	-	-	-
Other			-	-	-	-	-	-	-	-	-
Total - Revenue	(a)	-	-	-	-	-	-	-	-	-	-
Costs of revenue											
Film and television amortisation		-	-	-	-	-	-	-	-	-	-
Film and television impairment		-	-	-	-	-	-	-	-	-	-
Other costs of revenue		(70,775)	-	-	-	-	-	-	-	-	-
Total - Costs of revenue	(b)	(70,775)	-	-	-	-	-	-	-	-	-
Gross Profit	(c)	(70,775)	-	-	-	-	-	-	-	-	-
Selling/marketing expenses	(d)	-	-	-	-	-	-	-	-	-	-
General and administrative expenses											
Wages & salaries		(77,068)	-	-	(147)	(169)	(147)	(169)	(147)	(147)	-
Professional fees		(1,061)		-	-	-	-	(35)	-	-	-
Office and administrative expenses		(12,996)	-	-	-	-	-	(37)	-	-	-
Other		(22,845)	-	-	-	-	-	-	-	-	<u> </u>
Total - General and administrative expenses	(e)	(113,970)	-	-	(147)	(169)	(147)	(241)	(147)	(147)	-
Other income (expenses)	(f)	134,144	-	-	-	-	-	-	-	-	-
Depreciation and amortization	(g)	(3,458)	-	-	-	-	-	-	-	-	-
Interest											
Interest income		-		-				-			
Interest expense		-	-	-	-	-	-	(15,301)	-	-	-
Total - Interest	(h)	-	-	-	-	-	-	(15,301)	-	-	-
Taxes	(i)		-		-	-	-	-		-	-
Reorganization items	(j)	-	-		-	-	-	-		-	-
5 6 4 16 11		(mc and				()	,	45		/	
Profit (loss) for the period	(k)	(54,059)	-	-	(147)	(169)	(147)	(15,543)	(147)	(147)	

		Village Roadshow Films North America Inc.	VREG Television Inc.	VREG Wonka IP Global LLC	Village Roadshow Pictures Entertainment Inc.	VREG WW IP Global LLC	Village Roadshow Pictures North America Inc.	Village Roadshow VS Films LLC	Village Roadshow Productions Inc.	VR DTE Distribution USA Inc.	VR DTE Productions Limited
	MOR Line	(25-10485)	(25-10486)	(25-10487)	(25-10488)	(25-10489)	(25-10490)	(25-10491)	(25-10492)	(25-10493)	(25-10494)
Revenue											
Film distribution		454,655	-	-	-	-	-	-	-	-	-
Television and streaming		-	-	-	-	-	-	-	-	-	-
Other			-	-	-	-	-	-	-	-	<u> </u>
Total - Revenue	(a)	454,655	-	-	-	-	-	-	-	-	-
Costs of revenue											
Film and television amortisation		(80,864)	-	-	-	-	-	-	-	-	-
Film and television impairment		-	-	-	-	-	-	-	-	-	-
Other costs of revenue			-	-	-	-	-	-	-	-	<u> </u>
Total - Costs of revenue	(b)	(80,864)	-	-	-	-	-	-	-	-	-
Gross Profit	(c)	373,791	-	-	-	-	-	-	-	-	-
Selling/marketing expenses	(d)	-		-	-	-	-	-	-	-	-
General and administrative expenses											
Wages & salaries		(169)	-	(146)	-	(147)	(169)	(161)	-	-	-
Professional fees		(118)	-	-	-	-	-	(63)	-	-	-
Office and administrative expenses		(37)	-	-	-	-	-	-	-	-	-
Other			-	-	-	-	-		-	-	<u> </u>
Total - General and administrative expenses	(e)	(325)	-	(146)	-	(147)	(169)) (224)	-	-	-
Other income (expenses)	(f)	-		-	-	-	-	-	-	-	-
Depreciation and amortization	(g)	-	-	-	-	-	-	-	-	-	-
Interest											
Interest income					-		-				
Interest expense		(41,144)	-	-	-	-	-	(35,578)	-	-	-
Total - Interest	(h)	(41,144)	-	-	-	-	-	(35,578)	-	-	-
Taxes	(i)			-		-	-	-	-		-
Reorganization items	(j)	-	-	-		-	-	-	-		-
				()		(((
Profit (loss) for the period	(k)	332,323	-	(146)	-	(147)	(169)) (35,803)	-	=	-

	MOR Line	VR Funding LLC (25-10495)	VREG Films Ltd (25-10496)	Village Roadshow Film Administration Management P/L (25-10497)	Village Roadshow Distribution Pty Ltd (25-10498)	Village Roadshow Entertainment Group Asia Ltd (25-10499)	Crescent Film Holdings Limited (25-10500)	Village Roadshow Distribution UK Limited (25-10501)	Village Roadshow Entertainment Group (BVI) Limited (25-10502)	Village Roadshow Productions (BVI) Ltd (25-10503)	VR Zoo Distribution USA Inc. (25-10504)
Revenue Film distribution											
Television and streaming			-		-		-	-			-
Other			-	-		_		-			-
Total - Revenue	(a)	-	-	-	-	-	-	-	-	-	-
Costs of revenue											
Film and television amortisation		-	-	-	-	-	-	-	-	-	-
Film and television impairment		-	-	-	-	-	-	-	-	-	-
Other costs of revenue	4.5		-	-	-	-	-	-		-	<u> </u>
Total - Costs of revenue	(b)	-	-	-	-	-	-	-	-	-	-
Gross Profit	(c)		-	-	-	-	-	-	-	-	-
Selling/marketing expenses	(d)		-	-	-	-	-	-	-	-	-
General and administrative expenses											
Wages & salaries		(161)	-	(29,910)	-	-	(171)	-	(7,500)	(514)	-
Professional fees		-	-	(3)	-	-	-	-		-	-
Office and administrative expenses		-	-	(7,104)	-	-	-	-	(55,021)	-	-
Other Total - General and administrative expenses	(a)	(161)		(37,017)		-	(171)	-	(151,281) (213,802)	(514)	
rotar - General and administrative expenses	(e)	(161)	-	(37,017)	-	-	(171)	-	(213,802)	(514)	-
Other income (expenses)	(f)	-	-	35,390	2,189	-	-	-	-	-	-
Depreciation and amortization	(g)	-	-		-	-	-		-		-
Interest											
Interest income		-	-	1	-	-	-	-	37	-	-
Interest expense			-	-	-	-	-	-	(200,337)	-	-
Total - Interest	(h)	-	-	1	-	-	-	-	(280,900)	-	-
Taxes	(i)	-	-	-	-	-	-	-	(1)	-	-
Reorganization items	(j)				-	-	-		(431,808)	-	-
Profit (loss) for the period	(k)	(161)	-	(1,626)	2,189	-	(171)	-	(926,511)	(514)	
. Total (1999) for the period	(11)			(1,020)	2,103		(171)		(323,311)	(314)	

		Village Roadshow Distribution (BVI) Limited	Village Roadshow Films (BVI) Limited	VR Films Holdings (BVI) Limited	Village Roadshow Holdings USA Inc.
	MOR Line	(25-10505)	(25-10506)	(25-10507)	(25-10508)
Revenue					
Film distribution		-	1,347,290	-	-
Television and streaming		-	-	-	-
Other			-	-	-
Total - Revenue	(a)	-	1,347,290	-	-
Costs of revenue					
Film and television amortisation		-	(148,196)	-	-
Film and television impairment		-	-	-	-
Other costs of revenue		-		-	-
Total - Costs of revenue	(b)	-	(148,196)	-	-
Gross Profit	(c)		1,199,094	-	-
Selling/marketing expenses	(d)	-	-	-	-
General and administrative expenses					
Wages & salaries		(507)	(171)	-	-
Professional fees		-	(616)	-	-
Office and administrative expenses		-	(58)	-	-
Other		-	-	-	-
Total - General and administrative expenses	(e)	(507)	(845)	-	-
Other income (expenses)	(f)	-	-	-	-
Depreciation and amortization	(g)	-	-	-	-
Interest					
Interest income			-		-
Interest expense			(335,079)	-	-
Total - Interest	(h)	-	(335,079)	-	-
Taxes	(i)	-			-
Reorganization items	(j)			-	-
Destit Head for the applied			002.570		
Profit (loss) for the period	(k)	(507)	863,170	-	

Case 25-10475-TMH Doc 269 Filed 04/23/25 Page 27 of 30

VILLAGE ROADSHOW ENTERTAINMENT GROUP Schedule of Payments on Prepetition Debt For the Period 17 March 2025 to 31 March 2025

Date	Payment To	Description	Debtor Entity Name	Amount
17-Mar-2025	ADP	Payment of ADP payroll fee	Village Roadshow Entertainment Group USA Inc.	595

IN THE UNITED STATES BANKRUPTCY COURT FOR THE DISTRICT OF DELAWARE

In re:) Chapter 11
VILLAGE ROADSHOW ENTERTAINMENT) Case No. 25-10475 (TMH)
GROUP USA INC., et al., ¹) (Jointly Administered)
Debtors.)

GLOBAL NOTES AND STATEMENTS OF LIMITATIONS AND DISCLAIMERS REGARDING THE DEBTORS' MONTHLY OPERATING REPORTS

On March 17, 2025, the above-captioned debtors and debtors in possession (collectively, the "<u>Debtors</u>"), filed voluntary petitions for relief under chapter 11 of title 11 of the United States Code (the "<u>Bankruptcy Code</u>") in the United States Bankruptcy Court for the District of Delaware (the "<u>Bankruptcy Court</u>").

The following notes, statements and limitations should be referred to, and referenced in connection with, any review of the Debtors' monthly operating reports (collectively, the "MORs").

1. **Basis of Presentation.** The Debtors are filing their MOR solely for purposes of complying with the monthly operating requirements applicable in the Debtors' chapter 11 cases. The MOR is in a format acceptable to the U.S. Trustee for the District of Delaware (the "<u>U.S. Trustee</u>"). The MOR should not be relied upon by any persons for information relating to current or future financial conditions, events, or performance of any of the Debtors or their affiliates.

In preparing the MOR, the Debtors relied on financial data derived from their books and records that were available at the time of preparation. Subsequent information or discovery may result in material changes to the MOR and errors or omissions may exist. Notwithstanding any such discovery, new information, or errors or omissions, the Debtors do not undertake any obligation or commitment to update the MOR.

This MOR has not been prepared in accordance with accounting principles generally accepted in the United States of America ("<u>U.S. GAAP</u>") and does not include all of the information and footnotes required by U.S. GAAP. Therefore, there can be no assurance

The last four digits of Village Roadshow Entertainment Group USA Inc.'s federal tax identification number are 0343. The mailing address for Village Roadshow Entertainment Group USA Inc. is 750 N. San Vicente Blvd., Suite 800 West, West Hollywood, CA 90069. Due to the large number of debtors in these cases, which are being jointly administered for procedural purposes only, a complete list of the Debtors and the last four digits of their federal tax identification is not provided herein. A complete list of such information may be obtained on the website of the Debtors' claims and noticing agent at https://www.veritaglobal.net/vreg.

that the financial information presented herein is complete, and readers are strongly cautioned not to place undue reliance on the MOR.

Furthermore, the monthly financial information contained herein has not been subjected to the same level of accounting review and testing that the Debtors apply in the preparation of their annual consolidated financial information in accordance with U.S. GAAP. Accordingly, upon the application of such procedures, the Debtors believe that the financial information may be subject to change, and these changes could be material.

In future periods, any changes to prior period balances will be reflected in the current month's MOR.

The results of operations contained herein are not necessarily indicative of results that may be expected from any other period or for the full year and may not necessarily reflect the consolidated results of operations and financial position of the Debtors in the future.

- 2. Consolidated Entity Accounts Payable and Disbursements Systems. Cash is received and disbursed by the Debtors as described in the Debtors' Motion for Entry of Interim and Final Orders (I) Authorizing the Debtors to (A) Continue to Operate Their Cash Management System, (B) Honor Certain Prepetition Obligations Related Thereto, (C) Maintain Existing Business Forms, (D) Continue Intercompany Transactions; (II) Confirming Administrative Expense Priority for Postpetition Intercompany Claims; and (II) Granting Related Relief [D.I. 7] (the "Cash Management Motion") to the extent approved in the order granting the relief requested in the Cash Management Motion on an interim basis [D.I. 67] and a final basis [D.I. 238].
- 3. **Accuracy.** The financial information disclosed herein was not prepared in accordance with federal or state securities laws or other applicable non-bankruptcy law or in lieu of complying with any periodic reporting requirements thereunder. Persons and entities trading in or otherwise purchasing, selling, or transferring the claims against or equity interests in the Debtors should evaluate this financial information in light of the purposes for which it was prepared. The Debtors are not liable for and undertake no responsibility to indicate variations from securities laws or for any evaluations of the Debtors based on this financial information or any other information.
- 4. Payment of Pre-Petition Claims Pursuant to First Day Orders. The Bankruptcy Court has entered orders authorizing, but not directing, the Debtors to pay, among other things, certain pre-petition (a) employee wages, salaries and other compensation and benefits [D.I. 63 (interim relief) and D.I. 186 (final relief)]; (b) obligations related to the use of the Debtors' cash management system [D.I. 67 (interim relief) and D.I. 238 (final relief)]; and (c) taxes and related obligations [D.I. 64 (interim relief) and D.I. 187 (final relief)] (a)-(c) collectively, the "First Day Orders"). To the extent any payments were made on account of such claims or obligations following the commencement of these chapter 11 cases pursuant to the authority granted to the Debtors by the Bankruptcy Court under the First Day Orders, such payments have been included in the MOR unless otherwise noted.

- 5. **Insiders.** For purposes of this MOR, the Debtors defined "insiders" as provided in 11 U.S.C. section 101(31) of the Bankruptcy Code during the relevant time period. The Debtors do not concede or take any position with respect to (a) such person's influence over the control of the Debtors; (b) the management responsibilities or functions of such individual; (c) the decision-making or corporate authority of such individual; or (d) whether such individual could successfully argue that he or she is not an "insider" under applicable law, including, without limitation, the federal securities laws or with respect to any theories of liability or any other purpose. Further, the inclusion of a party as an "insider" solely for purposes of this MOR is not an acknowledgement, admission, or concession that such party is an "insider" under applicable bankruptcy law.
- 6. **Reservation of Rights.** The Debtors reserve all rights to amend or supplement the MOR in all respects, as may be necessary or appropriate. Nothing contained in this MOR shall constitute a waiver of any of the Debtors' rights or an admission with respect to these chapter 11 cases.