UNITED STATES BANKRUPTCY COURT

IN THE DISTRICT OF DELAWARE

In Re. Embassy of the Seas Limited	§ 8	Case No. <u>25-10818</u>
	§	Lead Case No. <u>25-10606</u>
Debtor(s)	Debtor(s) Sample Lead Case No. 25-10606	
Monthly Operating Report	Debtor(s) S Lead Case No. 25-10606 Debtor(s) S Jointly Administered	
Reporting Period Ended: 05/31/2025		Petition Date: 05/04/2025
Months Pending: 1		Industry Classification: 7 1 3 1
Reporting Method: Accr	rual Basis 💿	Cash Basis
Debtor's Full-Time Employees (current):		0
Debtor's Full-Time Employees (as of date of ord	er for relief):	0
Supporting Documentation (check all that a	re attached):	
(For jointly administered debtors, any required sched	ules must be provided o	n a non-consolidated basis for each debtor)
Statement of each receipts and dishurser	nante	
-		liabilities and equity (net worth) or deficit
Statement of operations (profit or loss st		,,,, (,, u
Accounts receivable aging	,	
Postpetition liabilities aging		
Statement of capital assets		
Schedule of payments to professionals		
Schedule of payments to insiders		
All bank statements and bank reconcilia	tions for the reporting	period
Description of the assets sold or transfer	red and the terms of the	ne sale or transfer
/s/ Jared W. Kochenash		Jared W. Kochenash
Signature of Responsible Party		Printed Name of Responsible Party
07/08/2025		Varian Carraman Channell R. T. L. LLD
Date		Young Conaway Stargatt & Taylor, LLP Rodney Square, 1000 N King St, Wilmington, DE 19801
		Address

STATEMENT: This Periodic Report is associated with an open bankruptcy case; therefore \$ 1320.4(a)(2) applies.



c. Total disbursements (net of transfers between accounts) \$4,807 \$4,807 d. Cash balance end of month (a+b-c) \$0 \$0 e. Disbursements made by third party for the benefit of the estate \$0 \$0 f. Total disbursements for quarterly fee calculation (c+e) \$4,807 \$4,807 Part 2: Asset and Liability Status Not generally applicable to Individual Debtors. See Instructions.) Current Month a. Accounts receivable over 90 days outstanding (net of allowance) \$0 b. Accounts receivable over 90 days outstanding (net of allowance) \$0 c. Inventory (Book	Pa	rt 1: Cash Receipts and Disbursements	Current Month	Cumulative
c. Total disbursements (net of transfers between accounts) \$4,807 \$4,807 d. Cash balance end of month (a+b-c) \$6 \$8 b. Disbursements made by third party for the benefit of the estate \$6 \$8 f. Total disbursements for quarterly fee calculation (c+c) \$4,807 \$4,807 Variation of the control of	a.	Cash balance beginning of month	\$4,807	
d. Cash balance end of month (a+b-c) e. Disbursements made by third party for the benefit of the estate f. Total disbursements for quarterly fee calculation (c) e) Fart 2: Assets and Liability Status Nor generally applicable to Individual Debors. See Instructions.) Accounts receivable (total net of allowance) So. Accounts receivable over 90 days outstanding (net of allowance) Nor generally applicable to Individual Debors. See Instructions.) Accounts receivable over 90 days outstanding (net of allowance) Nor generally applicable to Individual Debors. See Instructions.) Accounts receivable over 90 days outstanding (net of allowance) Nor generally applicable to Individual Debors. See Instructions.) Accounts receivable over 90 days outstanding (net of allowance) Nor generally applicable to Individual Debors. See Instructions.) Accounts receivable over 90 days outstanding (net of allowance) So. Accounts receivable over 90 days outstanding (net of allowance) So. Accounts receivable over 90 days outstanding (net of allowance) Norestories assets So. Accounts receivable over 90 days outstanding (net of allowance) So. Total current assets So.	b.	Total receipts (net of transfers between accounts)	\$0	\$0
e. Disbursements made by third party for the benefit of the estate f. Total disbursements for quarterly fee calculation (c-e) 84,807 85,800 85,00	c.	Total disbursements (net of transfers between accounts)	\$4,807	\$4,807
Total disbursements for quarterly fee calculation (s+e) \$4.807 \$4.80	d.	Cash balance end of month (a+b-c)	\$0	
Part 2: Asset and Liability Status Current Month	e.	Disbursements made by third party for the benefit of the estate	\$0	\$0
Not generally applicable to Individual Debtors. See Instructions.) a. Accounts receivable (total net of allowance) \$0 b. Accounts receivable over 90 days outstanding (net of allowance) \$0 c. Inventory (Book	f.	Total disbursements for quarterly fee calculation (c+e)	\$4,807	\$4,807
b. Accounts receivable over 90 days outstanding (net of allowance) 50 c. Inventory (Book			Current Month	
Color Inventory (Book	a.	Accounts receivable (total net of allowance)	\$0	
Total current assets \$30	b.	Accounts receivable over 90 days outstanding (net of allowance)	\$0	
Company	c.	Inventory (Book • Market Other (attach explanation))	\$0	
f. Postpetition payables (excluding taxes) \$0 g. Postpetition payables past due (excluding taxes) \$0 h. Postpetition taxes payable \$0 i. Postpetition taxes past due \$0 j. Total postpetition debt (f+h) \$0 k. Prepetition secured debt \$0 n. Prepetition unsecured debt \$35,411,430 n. Prepetition unsecured debt \$35,411,430 n. Prepetition unsecured debt \$35,411,430 n. Total liabilities (debt) (j+k+l+m) \$35,411,430 o. Ending equity/net worth (e-n) \$1,047,011 Variable of Transferred Current Month Cumulative Total cash sales price for assets sold/transferred outside the ordinary course of business \$0 \$0 Douglast to third parties incident to assets being sold/transferred outside the ordinary course of business (a-b) \$0 \$0 Part 4: Income Statement (Statement of Operations) course of business (a-b) Current Month Cumulative Variable to Individual Debtors. See Instructions. \$0 \$0<	d	Total current assets	\$0	
g. Postpetition payables past due (excluding taxes) h. Postpetition taxes payable j. Postpetition taxes past due j. Total postpetition debt (f+h) k. Prepetition secured debt k. Prepetition secured debt l. Prepetition insecured debt l. Prepetition unsecured debt l. Total labilities (debt) (j+k+l+m) location labilities (debt) (j-k+l+m) location labilities (debt) (j-k+l+	e.	Total assets	\$36,458,441	
g. Postpetition payables past due (excluding taxes) h. Postpetition taxes payable j. Postpetition taxes past due j. Total postpetition debt (f+h) k. Prepetition secured debt k. Prepetition secured debt l. Prepetition insecured debt l. Prepetition unsecured debt l. Total labilities (debt) (j+k+l+m) location labilities (debt) (j-k+l+m) location labilities (debt) (j-k+l+	f.	Postpetition payables (excluding taxes)	\$0	
h. Pospetition taxes payable i. Postpetition taxes past due j. Total postpetition debt (f+h) k. Prepetition secured debt l. Prepetition secured debt l. Prepetition unsecured debt l. Total liabilities (debt) (j+k+l+m) l. Total parties incident to assets being sold/transferred outside the ordinary course of business l. Total payments to third parties incident to assets being sold/transferred outside the ordinary course of business l. Total payments to third parties incident to assets being sold/transferred outside the ordinary course of business l. Total payments to third parties incident to assets being sold/transferred outside the ordinary course of business l. Total payments to third parties incident to assets being sold/transferred outside the ordinary course of business l. Total payments to third parties incident to assets being sold/transferred outside the ordinary course of business (a-b) l. Cotal powers (Salement (Statement of Operations) l. Current Month l. Cumulative Current Month l. Cumulative Current Month l. Cumulative Current Month l. Cumulative Other expenses Solution (Inclusive of depreciation, if applicable) l. Selling expenses l. Solution soluti	g.		\$0	
i. Postpetition taxes past due \$0 j. Total postpetition debt (f+h) \$0 k. Prepetition secured debt \$50 l. Prepetition unsecured debt \$50 m. Prepetition unsecured debt \$35,411,430 n. Total liabilities (debt) (j+k+l+m) \$35,411,430 o. Ending equity/net worth (e-n) \$35,411,430 o. Ending equity/net worth (e-n) \$1,047,011 Part 3: Assets Sold or Transferred \$1,047,011 Part 3: Assets Sold or Transferred outside the ordinary course of business \$50 c. Net cash proceeds from assets sold/transferred outside the ordinary course of business \$60 c. Net cash proceeds from assets sold/transferred outside the ordinary course of business \$60 c. Net cash proceeds from assets sold/transferred outside the ordinary course of business \$60 c. Net cash proceeds from assets sold/transferred outside the ordinary course of business \$60 c. Net cash proceeds from assets sold/transferred outside the ordinary \$60 course of business (a-b) \$60 Part 4: Income Statement (Statement of Operations) Not generally applicable to Individual Debtors. See Instructions.) a. Gross income/sales (net of returns and allowances) \$60 b. Cost of goods sold (inclusive of depreciation, if applicable) \$90 c. Gross profit (a-b) \$90 d. Selling expenses \$90 e. General and administrative expenses \$90 f. Other expenses \$90 g. Depreciation and/or amortization (not included in 4b) \$90 perceiation an				
j. Total postpetition debt (f+h) \$0 k. Prepetition secured debt \$0 l. Prepetition unsecured debt \$0 m. Prepetition unsecured debt \$35,411,430 n. Total liabilities (debt) (j+k+l+m) \$35,411,430 o. Ending equity/net worth (e-n) \$1,047,011 Part 3: Assets Sold or Transferred Current Month Cumulative a. Total cash sales price for assets sold/transferred outside the ordinary course of business \$0 \$0 b. Total payments to third parties incident to assets being sold/transferred outside the ordinary course of business \$0 \$0 c. Net cash proceeds from assets sold/transferred outside the ordinary course of business (a-b) \$0 \$0 c. Net cash proceeds from assets sold/transferred outside the ordinary course of business (a-b) \$0 \$0 c. Net cash proceeds from assets sold/transferred outside the ordinary course of business (a-b) \$0 \$0 e. Current Month		• • • •		
k. Prepetition secured debt Prepetition priority debt So In Prepetition unsecured debt So Frepetition unsecured debt So So Ending equity/net worth (e-n) Total cash sales price for assets sold/transferred outside the ordinary course of business So Total payments to third parties incident to assets being sold/transferred outside the ordinary course of business Net cash proceeds from assets sold/transferred outside the ordinary course of business (a-b) Part 4: Income Statement (Statement of Operations)				
n. Prepetition priority debt m. Prepetition unsecured debt n. Total liabilities (debt) (j+k+l+m) o. Ending equity/net worth (e-n) Ending equity/net worth (e-n) Total cash sales price for assets sold/transferred a. Total cash sales price for assets sold/transferred outside the ordinary course of business b. Total payments to third parties incident to assets being sold/transferred outside the ordinary course of business c. Net cash proceeds from assets sold/transferred outside the ordinary course of business (a-b) Fart 4: Income Statement (Statement of Operations) (Not generally applicable to Individual Debtors. See Instructions.) a. Gross income/sales (net of returns and allowances) b. Cost of goods sold (inclusive of depreciation, if applicable) c. Gross profit (a-b) d. Selling expenses e. General and administrative expenses f. Other expenses g. Depreciation and/or amortization (not included in 4b) h. Interest i. Taxes (local, state, and federal) so the statement of the proceeds of the statement of the proceeds of the proc				
m. Prepetition unsecured debt n. Total liabilities (debt) (j+k+l+m) o. Ending equity/net worth (e-n) Ending equity/net worth (e-n) a. Total cash sales price for assets sold/transferred outside the ordinary course of business b. Total payments to third parties incident to assets being sold/transferred outside the ordinary course of business c. Net cash proceeds from assets sold/transferred outside the ordinary course of business (a-b) Ending equity/net worth (e-n) Total payments to third parties incident to assets being sold/transferred outside the ordinary course of business c. Net cash proceeds from assets sold/transferred outside the ordinary course of business (a-b) Ending equity/net worth (e-n) Solo Solo Solo Solo Solo Solo Solo Sol				
n. Total liabilities (debt) (j+k+l+m) o. Ending equity/net worth (e-n) Part 3: Assets Sold or Transferred Current Month Cumulative a. Total cash sales price for assets sold/transferred outside the ordinary course of business b. Total payments to third parties incident to assets being sold/transferred outside the ordinary course of business c. Net cash proceeds from assets sold/transferred outside the ordinary course of business (a-b) Part 4: Income Statement (Statement of Operations) (Not generally applicable to Individual Debtors, See Instructions.) a. Gross income/sales (net of returns and allowances) b. Cost of goods sold (inclusive of depreciation, if applicable) c. Gross profit (a-b) d. Selling expenses c. General and administrative expenses f. Other expenses g. Depreciation and/or amortization (not included in 4b) h. Interest i. Taxes (local, state, and federal) j. Reorganization items				
c. Ending equity/net worth (e-n) Part 3: Assets Sold or Transferred Current Month Cumulative a. Total cash sales price for assets sold/transferred outside the ordinary course of business b. Total payments to third parties incident to assets being sold/transferred outside the ordinary course of business c. Net cash proceeds from assets sold/transferred outside the ordinary course of business (a-b) Part 4: Income Statement (Statement of Operations) (Not generally applicable to Individual Debtors, See Instructions.) a. Gross income/sales (net of returns and allowances) b. Cost of goods sold (inclusive of depreciation, if applicable) c. Gross profit (a-b) d. Selling expenses 6. Other expenses 6. Other expenses 7. Other expenses 8. Opereciation and/or amortization (not included in 4b) 1. Interest 1. Taxes (local, state, and federal) 7. Reorganization items		-		
Part 3: Assets Sold or Transferred a. Total cash sales price for assets sold/transferred outside the ordinary course of business b. Total payments to third parties incident to assets being sold/transferred outside the ordinary course of business c. Net cash proceeds from assets sold/transferred outside the ordinary course of business (a-b) Part 4: Income Statement (Statement of Operations) (Not generally applicable to Individual Debtors. See Instructions.) a. Gross income/sales (net of returns and allowances) b. Cost of goods sold (inclusive of depreciation, if applicable) c. Gross profit (a-b) d. Selling expenses e. General and administrative expenses f. Other expenses g. Depreciation and/or amortization (not included in 4b) f. Interest i. Taxes (local, state, and federal) f. Reorganization items Current Month Cumulative Current Month Cumulative Current Month Cumulative Current Month Cumulative Sol Sol Sol Sol Sol Sol Sol So				
a. Total cash sales price for assets sold/transferred outside the ordinary course of business b. Total payments to third parties incident to assets being sold/transferred outside the ordinary course of business c. Net cash proceeds from assets sold/transferred outside the ordinary course of business (a-b) Part 4: Income Statement (Statement of Operations) (Not generally applicable to Individual Debtors. See Instructions.) a. Gross income/sales (net of returns and allowances) \$0 b. Cost of goods sold (inclusive of depreciation, if applicable) \$0 c. Gross profit (a-b) \$0 d. Selling expenses \$0 e. General and administrative expenses \$0 f. Other expenses \$0 g. Depreciation and/or amortization (not included in 4b) \$0 h. Interest \$1,070,961 i. Taxes (local, state, and federal) \$0 j. Reorganization items	0.	Ending equity/net worth (e-n)		
course of business b. Total payments to third parties incident to assets being sold/transferred outside the ordinary course of business c. Net cash proceeds from assets sold/transferred outside the ordinary course of business (a-b) Part 4: Income Statement (Statement of Operations) (Not generally applicable to Individual Debtors. See Instructions.) a. Gross income/sales (net of returns and allowances) b. Cost of goods sold (inclusive of depreciation, if applicable) c. Gross profit (a-b) d. Selling expenses e. General and administrative expenses f. Other expenses g. Depreciation and/or amortization (not included in 4b) h. Interest i. Taxes (local, state, and federal) j. Reorganization items	Pa	rt 3: Assets Sold or Transferred	Current Month	Cumulative
b. Total payments to third parties incident to assets being sold/transferred outside the ordinary course of business c. Net cash proceeds from assets sold/transferred outside the ordinary course of business (a-b) Part 4: Income Statement (Statement of Operations) (Not generally applicable to Individual Debtors. See Instructions.) a. Gross income/sales (net of returns and allowances) b. Cost of goods sold (inclusive of depreciation, if applicable) c. Gross profit (a-b) d. Selling expenses e. General and administrative expenses f. Other expenses g. Depreciation and/or amortization (not included in 4b) h. Interest i. Taxes (local, state, and federal) j. Reorganization items \$0 \$0 \$0 **Ourrent Month Cumulative **Current Month Current Month Cumulative **Current Month Cumulative **Current Month **Current Month Cumulative **Current Month **Current Month **Current Month **Current Month **Current Month **Curre	a.		02	0.2
outside the ordinary course of business c. Net cash proceeds from assets sold/transferred outside the ordinary course of business (a-b) Part 4: Income Statement (Statement of Operations) (Not generally applicable to Individual Debtors, See Instructions.) a. Gross income/sales (net of returns and allowances) b. Cost of goods sold (inclusive of depreciation, if applicable) c. Gross profit (a-b) d. Selling expenses e. General and administrative expenses f. Other expenses g. Depreciation and/or amortization (not included in 4b) h. Interest i. Taxes (local, state, and federal) j. Reorganization items So So Current Month Cumulative Cumulative So So Function Month Cumulative So So So So So So So So So S	b.			ΦΟ
course of business (a-b) Part 4: Income Statement (Statement of Operations) (Not generally applicable to Individual Debtors. See Instructions.) a. Gross income/sales (net of returns and allowances) b. Cost of goods sold (inclusive of depreciation, if applicable) c. Gross profit (a-b) d. Selling expenses e. General and administrative expenses f. Other expenses g. Depreciation and/or amortization (not included in 4b) h. Interest i. Taxes (local, state, and federal) j. Reorganization items Sumulative Current Month Cumulative Cumulative Cumulative Current Month Cumulative Advantable So		outside the ordinary course of business	\$0	\$0
(Not generally applicable to Individual Debtors. See Instructions.) a. Gross income/sales (net of returns and allowances) b. Cost of goods sold (inclusive of depreciation, if applicable) c. Gross profit (a-b) d. Selling expenses e. General and administrative expenses f. Other expenses g. Depreciation and/or amortization (not included in 4b) h. Interest i. Taxes (local, state, and federal) j. Reorganization items \$0 \$0 \$0 \$0 \$0 \$0 \$0 \$0 \$0 \$	c.	*	\$0	\$0
a. Gross income/sales (net of returns and allowances) b. Cost of goods sold (inclusive of depreciation, if applicable) c. Gross profit (a-b) d. Selling expenses e. General and administrative expenses f. Other expenses g. Depreciation and/or amortization (not included in 4b) h. Interest i. Taxes (local, state, and federal) j. Reorganization items \$0 \$0 \$0 \$1,070,961 \$0 \$0 \$0 \$0 \$0 \$0 \$0 \$0 \$0 \$			Current Month	Cumulative
b. Cost of goods sold (inclusive of depreciation, if applicable) c. Gross profit (a-b) d. Selling expenses e. General and administrative expenses f. Other expenses g. Depreciation and/or amortization (not included in 4b) h. Interest i. Taxes (local, state, and federal) j. Reorganization items \$0 \$0 \$0 \$0 \$0 \$0 \$10 \$0 \$0 \$			\$0	
c. Gross profit (a-b) d. Selling expenses e. General and administrative expenses f. Other expenses g. Depreciation and/or amortization (not included in 4b) h. Interest i. Taxes (local, state, and federal) j. Reorganization items \$0 \$0 \$0 \$0 \$0 \$0 \$1 \$0 \$1 \$1		·		
d. Selling expenses \$0 e. General and administrative expenses \$0 f. Other expenses \$0 g. Depreciation and/or amortization (not included in 4b) \$0 h. Interest \$1,070,961 i. Taxes (local, state, and federal) \$0 j. Reorganization items \$0		1		
e. General and administrative expenses f. Other expenses g. Depreciation and/or amortization (not included in 4b) h. Interest i. Taxes (local, state, and federal) j. Reorganization items \$0 \$0 \$1,070,961 \$1,070,961 \$0 \$0 \$0				
f. Other expenses g. Depreciation and/or amortization (not included in 4b) h. Interest i. Taxes (local, state, and federal) j. Reorganization items \$0 \$1,070,961 \$0 \$0 \$0 \$0 \$0 \$0				
g. Depreciation and/or amortization (not included in 4b) h. Interest i. Taxes (local, state, and federal) j. Reorganization items \$0 \$1,070,961 \$0 \$0				
h. Interest \$1,070,961 i. Taxes (local, state, and federal) \$0 j. Reorganization items \$0	g.	-	\$0	
i. Taxes (local, state, and federal)j. Reorganization items\$0			\$1,070,961	
· — — — — — — — — — — — — — — — — — — —				
k. Profit (loss) \$1,070,961 \$1,070,961	j.	Reorganization items	\$0	
	k.	Profit (loss)	\$1,070,961	\$1,070,961

			Approved Current Month	Approved Cumulative	Paid Current Month	Paid Cumulative
Debto	r's professional fees & exper	ses (bankruptcy) Aggregate Total	\$0	\$0	\$0	:
Itemiz	ed Breakdown by Firm					
	Firm Name	Role				
i			\$0	\$0	\$0	
ii						
iii						
iv						
v						
vi						
vii						
viii						
ix						
X						
xi						
xii						
xiii						
xiv						
XV						
xvi						
xvii						
xviii						
xix						
XX						
xxi						
xxii						
xxiii						
xxiv						
XXV						
xxvi						
xxvii						
xxvii						
xxix						
XXX						
xxxi						
xxxii						
xxxii						
xxxiv						
XXXV	_					
XXXVi			+			

xxxvii			
xxxvii			
xxxix			
xl			
xli			
xlii			
xliii			
xliv			
xlv			
xlvi			
xlvii			
xlviii			
xlix			
1			
li			
lii			
liii			
liv			
lv			
lvi			
lvii			
lviii			
lix			
lx			
lxi			
lxii			
lxiii			
lxiv			
lxv			
lxvi			
lxvii			
lxviii			
lxix			
lxx			
lxxi			
lxxii			
lxxiii			
lxxiv			
lxxv			
lxxvi			
lxxvii			
lxxvii			

Case 25-10606-LSS Doc 328 Filed 07/08/25 Page 5 of 20

Debtor's Name Embassy of the Seas Limited Case No. 25-10818 lxxix lxxx lxxxi lxxxii lxxxii lxxxiv lxxxv lxxxv: lxxxv lxxxv lxxxix хc xci xcii xciii xciv xcv xcvi xcvii xcviii xcix c ci Approved Paid Current Paid Approved Cumulative Current Month Month Cumulative \$0 \$0 \$0 \$0 b. Debtor's professional fees & expenses (nonbankruptcy) Aggregate Total Itemized Breakdown by Firm Firm Name Role \$0 \$0 \$0 \$0 ii iii iv vi vii viii ix Х хi xii

xiii xiv

XV			
xvi			
xvii			
xviii			
xix			
XX			
xxi			
xxii			
xxiii			
xxiv			
xxv			
xxvi			
xxvii			
xxviii			
xxix			
xxx			
xxxi			
xxxii			
xxxiii			
xxxiv			
xxxv			
xxxvi			
xxxvii			
xxxvii			
xxxix			
xl			
xli			
xlii			
xliii			
xliv			
xlv			
xlvi			
xlvii			
xlviii			
xlix			
1			
li			
lii			
liii			
liv			
lv			
lvi			
 <u> </u>			

lvii		 	
lviii			
lix			
lx			
lxi			
lxii			
lxiii			
lxiv			
lxv			
lxvi			
lxvii			
lxviii			
lxix			
lxx			
lxxi			
lxxii			
lxxiii			
lxxiv			
lxxv			
lxxvi			
lxxvii			
lxxvii			
lxxix			
lxxx			
lxxxi			
lxxxii lxxxii			
lxxxiv			
lxxxv			
lxxxvi			
lxxxvi			
lxxxvi			
lxxxix			
xc			
xci			
xcii			
xciii			
xciv			
xcv			
xcvi			
xcvii			
xcviii			

Case 25-10606-LSS Doc 328 Filed 07/08/25 Page 8 of 20

Debtor's	Name	Embassy of the Seas Limited			Case No. 25-10818								
	xcix												
	С												
c.	All pro	ofessional fees and expenses (de	btor & committees)	\$0	\$0	\$0	\$0						

Pa	art 6: Postpetition Taxes	Current Month Cumulative
a.	Postpetition income taxes accrued (local, state, and federal)	\$0 \$0
b.	Postpetition income taxes paid (local, state, and federal)	\$0 \$0
c.	Postpetition employer payroll taxes accrued	\$0 \$0
d.	Postpetition employer payroll taxes paid	\$0 \$0
e.	Postpetition property taxes paid	\$0 \$0
f.	Postpetition other taxes accrued (local, state, and federal)	\$0 \$0
g.	Postpetition other taxes paid (local, state, and federal)	\$0 \$0
Pa	art 7: Questionnaire - During this reporting period:	
a.	Were any payments made on prepetition debt? (if yes, see Inst	ructions) Yes O No (•
b.	Were any payments made outside the ordinary course of busines without court approval? (if yes, see Instructions)	ss Yes C No •
c.	Were any payments made to or on behalf of insiders?	Yes O No 💿
d.	Are you current on postpetition tax return filings?	Yes No
e.	Are you current on postpetition estimated tax payments?	Yes No
f.	Were all trust fund taxes remitted on a current basis?	Yes No
g.	Was there any postpetition borrowing, other than trade credit? (if yes, see Instructions)	Yes O No •
h.	Were all payments made to or on behalf of professionals approthe court?	ved by Yes No N/A •
i.	Do you have: Worker's compensation insurance?	Yes No
	If yes, are your premiums current?	Yes O No N/A (if no, see Instructions)
	Casualty/property insurance?	Yes O No •
	If yes, are your premiums current?	Yes No N/A (if no, see Instructions)
	General liability insurance?	Yes No
	If yes, are your premiums current?	Yes No N/A (if no, see Instructions)
j.	Has a plan of reorganization been filed with the court?	Yes O No •
k.	Has a disclosure statement been filed with the court?	Yes O No •
1.	Are you current with quarterly U.S. Trustee fees as set forth under 28 U.S.C. § 1930?	Yes No

Case 25-10606-LSS Doc 328 Filed 07/08/25 Page 9 of 20


		_	
Deb	tor's Name Embassy of the Seas Limited	Case No.	25-10818
Par	rt 8: Individual Chapter 11 Debtors (Only)		
	· · · · · · · · · · · · · · · · · · ·		
a.	Gross income (receipts) from salary and wages	\$0	
b.	Gross income (receipts) from self-employment	\$0	
c.	Gross income from all other sources	\$0	
d.	Total income in the reporting period (a+b+c)	\$0	
e.	Payroll deductions	\$0	
f.	Self-employment related expenses	\$0	
g.	Living expenses	\$0	
h.	All other expenses	\$0	
i.	Total expenses in the reporting period (e+f+g+h)	\$0	
j.	Difference between total income and total expenses (d-i)	\$0	
k.	List the total amount of all postpetition debts that are past due	\$0	
1.	Are you required to pay any Domestic Support Obligations as defined by 11 U.S.C § 101(14A)?	Yes 🔿 No 💿	
m.	If yes, have you made all Domestic Support Obligation payments?	Yes O No N/A •	
\$\$ U.S. thr being six in law man Ex Re www.com	U.S.C. § 589b authorizes the collection of this information, and provisio 704, 1106, and 1107. The United States Trustee will use this informatio S.C. § 1930(a)(6). The United States Trustee will also use this informatio ough the bankruptcy system, including the likelihood of a plan of reorgang prosecuted in good faith. This information may be disclosed to a bank needed to perform the trustee's or examiner's duties or to the appropriate and the endormation of the types of routine of the purposes. For a discussion of the types of routine disclosure ecutive Office for United States Trustee's systems of records notice, UST cords." See 71 Fed. Reg. 59,818 et seq. (Oct. 11, 2006). A copy of the new justice.gov/ust/eo/rules_regulations/index.htm. Failure to provide this eversion of your bankruptcy case or other action by the United States Trustee's the United Stat	n of this information is mand in to calculate statutory fee a conto evaluate a chapter 11 di nization being confirmed and kruptcy trustee or examiner federal, state, local, regulato ntial violation of law. Other res that may be made, you m C-001, "Bankruptcy Case File totice may be obtained at the is information could result in listee. 11 U.S.C. § 1112(b)(4)	ssessments under 28 lebtor's progress d whether the case is when the information ry, tribal, or foreign disclosures may be nay consult the es and Associated e following link: http://the dismissal or 4)(F).
		ert Wagstaff d Name of Responsible Party	

07/08/2025


Date

Chief Restructuring Officer


Title




PageOnePartOn




PageOnePartTwo



PageTwoPartOne



PageTwoPartTw




Bankruptcy1to50


Bankruptcy51to100

NonPankruntcy1to50

NonBankruptcy51to100



PageThree



PageFou

IN THE UNITED STATES BANKRUPTCY COURT FOR THE DISTRICT OF DELAWARE

In re:	Chapter 11
LEISURE INVESTMENTS HOLDINGS LLC, et al.,1	Case No. 25-10606 (LSS)
Debtors.	(Jointly Administered)

GLOBAL NOTES AND STATEMENTS OF LIMITATIONS, METHODOLOGY, AND DISCLAIMERS REGARDING MONTHLY OPERATING REPORTS

On March 31, 2025, Leisure Investments Holdings LLC and certain of its affiliates, as debtors and debtors in possession (collectively with Controlodora (as defined below), the "Debtors")² in the above-captioned chapter 11 cases (collectively, the "Chapter 11 Cases"), filed voluntary petitions for relief under chapter 11 of title 11 of the United States Code (the "Bankruptcy Code") in the United States Bankruptcy Court for the District of Delaware (the "Court"). On April 16, 2025 and May 4, 2025, Controladora Dolphin, S.A. de C.V. and Embassy of the Seas Limited, respectively, also filed voluntary petitions for relief pursuant to chapter 11 of the Bankruptcy Code. The Chapter 11 Cases are being jointly administered solely for procedural purposes under the lead case, In re Leisure Investments Holdings LLC, et al., Case No. 25-10606 (LSS) (Bankr. D. Del.). On May 6, 2025, the Office of the United States Trustee for the District of Delaware (the "U.S. Trustee") appointed an official committee of unsecured creditors in the Chapter 11 Cases pursuant to section 1102(a) of the Bankruptcy Code [Docket No. 128]. The Debtors are operating their businesses and managing their properties as debtors in possession pursuant to sections 1107(a) and 1108 of the Bankruptcy Code. Information regarding the Debtors, including their business operations, their corporate and capital structure, and the events leading to the commencement of the Chapter 11 Cases is set forth in detail in the Declaration of Steven Robert Strom in Support of the Debtors' Chapter 11 Petitions and First Day Pleadings [Docket No. 10] (the "First Day Declaration"). Additional information about the Chapter 11 Cases, including the Court's docket in the Chapter 11 Cases and claims information, is available free of charge at the Debtors' restructuring website: https://www.veritaglobal.net/dolphinco.

Due to the large number of Debtors in these chapter 11 cases a complete list of the Debtors is not provided herein. A complete list of the Debtors along with the last four digits of their tax identification numbers, where applicable, may be obtained on the website of the Debtors' noticing and claims agent at https://veritaglobal.net/dolphinco, or by contacting counsel for the Debtors. For the purposes of these chapter 11 cases, the address for the Debtors is Leisure Investments Holdings LLC, c/o Riveron Management Services, LLC, 600 Brickell Avenue, Suite 2550, Miami, FL 33131.

The Debtors' monthly operating reports, including any supporting documentation (collectively, the "MORs"), are unaudited and have been prepared solely for the purpose of complying with the monthly operating requirements applicable in the Chapter 11 Cases and the applicable U.S Trustee guidelines. The financial information contained in the MORs is presented on a preliminary basis and is limited in scope. The MORs are not prepared in accordance with accounting principles generally accepted in the United States of America ("U.S. GAAP") or procedures that would typically be applied to the Debtors' financial statements in accordance with international financial reporting standards ("IFRS") and do not include all the information and footnotes required by U.S. GAAP and IFRS. Upon the application of such procedures, the financial information may be subject to changes, and such changes could be material.

Historically, Debtors Leisure Investments Holdings LLC, Triton Investments Holdings LLC, MS Leisure Company, Icarus Investments Holdings LLC, Ejecutivos de Turismo Sustentable S.A. de C.V., Dolphin Capital Company, S. de R.L. de C.V., Dolphin Leisure, Inc., Dolphin Austral Holdings, S.A. de C.V., Aqua Tours, S.A. de C.V., Viajero Cibernético, S.A. de C.V., Promotora Garrafón, S.A. de C.V., Marineland Leisure, Inc., GWMP, LLC, Gulf World Marine Park, Inc., and The Dolphin Connection, Inc. prepared unaudited quarterly and annual financial statements. The MORs generally reflect operations and financial positions of the Debtors on a non-consolidated basis and exclude information regarding non-Debtor affiliates. Furthermore, the monthly financial information contained herein has not been subjected to the same level of accounting review and testing that the Debtors apply in the preparation of their quarterly and annual financial information. Accordingly, the amounts listed in the MORs will likely differ, at times materially, from the historic financial reports.

The MORs should not be relied upon for information relating to current or future financial condition, events, or performance of any of the Debtors or their affiliates, as the results of operations contained herein are not necessarily indicative of results which may be expected from any other period or for the full year, and may not necessarily reflect the combined results of operations, financial position, and schedule of receipts and disbursements in the future. The Debtors have prepared the MORs using the best presently available information, but there can be no assurance that such information is complete, and the MORs may be subject to revision. These notes, statements, and limitations pertain to, are incorporated by reference in, and comprise an integral part of, the MORs, and should be referred to, and referenced in connection with, any review of the MORs.

The financial information contained herein is presented per the Debtors' books and records without, among other things, all of the adjustments or reclassifications that may be necessary or typical with respect to consolidating financial statements or in accordance with U.S. GAAP and IFRS and, therefore, should be considered preliminary. In preparing the MORs, the Debtors relied on financial data derived from their books and records that was available at the time of such preparation. Although the Debtors have made commercially reasonable efforts to ensure the accuracy and completeness of the MORs, subsequent information or discovery may result in material changes to the MORs. As a result, inadvertent errors or omissions may exist given the complexity of the Debtors' business. The Debtors hereby reserve the right to amend or supplement the MOR, if necessary.

33329686.2

Neither independent auditors nor any other independent accountants have audited, reviewed, compiled, examined, or performed any procedures with respect to the financial information. The signatory to the MORs has necessarily relied upon the efforts, statements, advice, and representations of personnel of the Debtors and their advisors and professionals, and has not (and could not have) personally verified the accuracy of each such statement, representation, and answer contained in the MORs.

Nothing contained in the MORs shall constitute a waiver or admission by the Debtors in any respect nor shall the MORs or any information set forth herein waive or release any of the Debtors' rights, claims, or defenses with respect to the Chapter 11 Cases, or their estates, including with respect to, among other things, matters involving objections to claims, substantive consolidation, equitable subordination, defenses, characterization or re-characterization of contracts, assumption or rejection of contracts under the provisions of chapter 3 of the Bankruptcy Code and/or causes of action under the provisions of chapter 5 of the Bankruptcy Code or any other relevant applicable laws to recover assets or avoid transfers. The Debtors are reviewing their assets and liabilities on an ongoing basis, including, without limitation, with respect to intercompany claims and obligations, and nothing contained in the MORs shall constitute a waiver of any of the Debtors' or their affiliates' rights with respect to such assets, liabilities, claims, and obligations that may exist.

- 1. Currency All amounts shown in the MORs are in U.S. Dollars rounded to the nearest dollar, unless otherwise indicated. For the sole purpose of the MORs, foreign currency amounts have been converted to U.S. Dollars using published exchange rates as of the last date of the reporting period.³ Debtors Leisure Investments Holdings LLC, Triton Investments Holdings LLC, MS Leisure Company, Marineland Leisure, Inc., GWMP, LLC, Icarus Investments Holdings LLC, The Dolphin Connection, Inc., Dolphin Leisure, Inc. and Gulf World Marine Park, Inc. maintain their financial books and records in U.S. dollars. Debtors Ejecutivos de Turismo Sustentable S.A. de C.V., Dolphin Capital Company, S. de R.L. de C.V., Dolphin Austral Holdings, S.A. de C.V., Aqua Tours, S.A. de C.V., Viajero Cibernético, S.A. de C.V. and Promotora Garrafón, S.A. de C.V maintain their financial books and records in Mexican Pesos.
- **2. Intercompany Transactions and Balance** Intercompany balances are deemed prepetition liabilities solely for the purposes of Part 2: Asset and Liability Status. However, the Debtors are still assessing whether some or all of these balances constitute prepetition liabilities.
- **3. Prepetition Claims** The allocation of the Debtors' liabilities to prepetition and postpetition claims remains subject to further review. The Debtors relied on their latest estimates at the time of the filing of the MORs to allocate liabilities on a prepetition and postpetition basis.

³ The applicable exchange rates can be found in the header of the attached supporting exhibits.

- 4. Long-Term Debt Debtor Triton Investments Holdings LLC is the borrower under the DIP Loan. Debtor Controladora is the issuer of the prepetition Senior Secured Notes ("1L Notes"). Certain other Debtors are guarantors of the 1L Notes and DIP Loan. Debtor Triton Investment Holdings LLC is the issuer of the prepetition Second Lien Guaranteed Secured Floating Rate Notes ("2L Notes"). Certain other Debtors are guarantors of the 2L Notes. To maintain consistency with their respective internal financial statements, the liabilities under the 1L Notes and the 2L Notes have been excluded from the MORs for Debtors who are not the primary borrower or issuer under each facility. The liabilities under the DIP Loan are reported under Debtor Leisure Investments Holdings LLC.
- **5.** Carrying Value of Assets Unless otherwise noted, the MORs reflect the book value of the assets as recorded on the Debtors' books and records as of the end of the month and is not based upon an estimate of their current market value. The Debtors reserve their right to amend or adjust the value of each asset set forth herein.
- **6. Insurance and Taxes** The Debtors are currently working to obtain full access to their books and records from their prior management, including all insurance policies and the status of payments on account of taxes. The information presented in the MORs, particularly regarding insurance and taxes, is based on the best available information, and the Debtors reserve the right to amend, modify, or supplement the MORs.
- 7. Payments on Account of Prepetition Debt Due to obstruction from the Debtors' prior management, the Debtors were unable to gain meaningful access to their books and records until June 2025. Based on the Debtors' review of the books and records, it appears that certain payments on account of prepetition debts were made in the postpetition period during these Chapter 11 Cases. The Debtors are currently investigating these payments and reserve all rights with respect thereto.

33329686.2

Case No. 25-10606

Exhibit 1 - Balance Sheet (Unaudited and Subject To Change)

Reporting Period: May 31, 2025

\$ in USD

MXN/USD: 0.051

Balance Sheet	Marineland Leisure, Inc.	Gulf World Marine Park, Inc.	The Dolphin Connection, Inc.	MS Leisure Company	Aquatours Sa De Cv	Controladora Dolphin Sa De Cv	De Cv	Dolphin Capital Company S De Rl	Dolphin Leisure, INC	Ejecutivos De Turismo Sustentable	Icarus Investments Holding LLC	Promotora Garrafon Sa De Cv	Triton Investments Holdings LLC	Viajero Cibernetico Sa De Cv	Leisure Investments Holdings LLC	GWMP, LLC	Embassy of the Seas Limited	Intercompany ¹	Consolidated Total
Petition Number	25-10621	25-10623	25-10624	25-10610	25-10618	25-10715	25-10617	25-10615	25-10616	25-10614	25-10612	25-10620	25-10608	25-10619	25-10606	25-10622	25-10818		
Assets																			
Cash	\$11,399	\$257,311	\$66,729	\$71,553	\$3,017	\$65,758	\$1,178	\$0	\$0	\$28,448	\$0	\$7	\$16,489	\$1,162	\$1,357,100	\$0	\$0	\$0	\$1,880,152
Accounts Receivable	17,638	1,165	437,284	184,656	5,170	6,016,373	-	-	-	340,595	-	122,744	-	265,838	-	-	-	-	\$7,391,462
Inventory	18,946	83,231	27,880	216,145	-	899,179	-	-	-	496,141	-	-	-	-	-	-	-	-	\$1,741,522
Other Current Assets	494,768	296,611	182,213	1,225,733	123,735	9,517,952	306,856.27	17,513	23,814	796,212	-	204,568	-	718,742	401,200	-	-	-	14,309,915
Total Current Assets	542,751	\$638,317	\$714,105	\$1,698,087	\$131,922	\$16,499,262	\$308,034.43	\$17,513	\$23,814	\$1,661,396	\$0	\$327,319	\$16,489	\$985,742	\$1,758,300	\$0	\$0	\$0	\$25,323,051
Fixed Assets. Net	5,017,064	6,406,675	753,025	14,563,439	-	47,237,828	-	7,248	-	7,469,973	-	2,240,198	-	8,687	-	-	<u>-</u>	-	83,704,137
Other Assets	-	50,211	-	-	13,584	434,350	-	997	1,813,129	820,079	14,010,490	695,070	-	23,066	-	-	47,253	-	17,908,230
Investment in Subsidiaries	-	, -	-	-	-	54,595,253	917,510	34,190,094	22,651,076	68,483	7,334,027	-	100,501	2,573	20,130,055	-	36,411,188	(176,400,760)	· · ·
Intercompany Receivables	2,959,407	10,359,455	7,314,874	1,717,424	137,835	54,745,115	-	1,660,586	9,263,709	3,266,916	2,720,274	2,618	97,566,798	621,952	777,140	-	-	(193,114,104)	-
Total Assets	\$8,519,222	\$17,454,658	\$8,782,005	\$17,978,950	\$283,342	\$173,511,808	\$1,225,545	\$35,876,438	\$33,751,727	\$13,286,846	\$24,064,791	\$3,265,205	\$97,683,788	\$1,642,020	\$22,665,494	-	\$36,458,441	(\$369,514,863)	\$126,935,418
Liabilities																			
Total Current Liabilities	2,634,080	2,313,157	556,073	490,995	518,534	80,180,491	34,181	38,819	311,757	4,005,639	390,100	4,652,057	75,501	2,455,305	5,750,000	-	71,151	-	104,477,841
Long-Term Debt	-	-	-	1,074,618	-	77,192,058	-	-	-	-	-	-	112,863,667	4,819	-	-	-	-	191,135,162
Other Liabilities	-	-	617,470	-	-	-	-	-	-	-	-	-	-	-	-	-	8,347	-	625,817
Intercompany Payables	1,496,603	1,429,867	412,143	28,233,893	812,388	40,983,220	4,453,335	484,689	10,391,863	14,699,266	33,912,140	1,419,657	592,576	3,403,876	298,951	-	35,331,932	(178,356,400)	-
Total Liabilities	4,130,683	\$3,743,024	\$1,585,686	\$29,799,507	\$1,330,923	\$198,355,770	\$4,487,517	\$523,508	\$10,703,620	\$18,704,905	\$34,302,240	\$6,071,713	\$113,531,744	\$5,864,000	\$6,048,951	\$0	\$35,411,430	(\$178,356,400)	\$296,238,821
Total Stockholder Equity	\$4,388,539	\$13,711,633	\$7,196,319	(\$11,820,556)	(\$1,047,580)	(\$24,843,962)	(\$3,261,972)	\$35,352,930	\$23,048,107	(\$5,418,059)	(\$10,237,449)	(\$2,806,509)	(\$15,847,956)	(\$4,221,980)	\$16,616,543	\$0	\$1,047,011	(\$191,158,464)	(\$169,303,403)
Total Liabilities & Stockholder Equity	\$8,519,222	\$17,454,658	\$8,782,005	\$17,978,950	\$283,342	173,511,808	\$1,225,545	\$35,876,438	\$33,751,727	\$13,286,846	\$24,064,791	\$3,265,205	\$97,683,788	\$1,642,020	\$22,665,494	\$0	\$36,458,441	(\$369,514,863)	\$126,935,418

Fx Note: MXN/USD rate herein sourced from Wall Street Journal as of 5/31/2025.

^{1.} The consolidated financial information presented herein includes certain entities that are not typically consolidated for financial reporting purposes.

Case No. 25-10606

Exhibit 2 - Income Statement (Unaudited and Subject To Change)

Reporting Period: May 31, 2025

\$ in USD

MXN/USD: 0.051

Income Statement	Marineland Leisure, Inc.	Gulf World Marine Park, Inc.	•	MS Leisure Company	Aquatours Sa De Cv	Controladora Dolphin Sa De Cv	Austral	Dolphin Capital Company S De Rl	Dolphin Leisure, INC	Ejecutivos De Turismo Sustentable	e Icarus Investments Holding LLC	Promotora Garrafon Sa De Cv	Triton Investments Holdings LLC	Viajero Cibernetico Sa De Cv	Leisure a Investments Holdings LLC	,	Embassy of the Seas Limited	Consolidated Total
Petition Number	25-10621	25-10623	25-10624	25-10610	25-10618	25-10715	25-10617	25-10615	25-10616	25-10614	25-10612	25-10620	25-10608	25-10619	25-10606	25-10622	25-10818	
Ordinary revenue	\$114,766	. ,			9 \$17,721	. , ,	5 \$0	0 \$0	0 \$0	0 \$0	0 \$0	0 \$42,844	4 \$0	\$207,216	6 \$0	0 \$0	0 \$0	, , ,
Other income by nature Cost of Goods Sold	\$0 (\$8,941)) \$0 .) (\$2,830)		(68,035)	,) -	3 4,127 (597,319)	- , -	-	-	-	-	-	-	(115,524)	-) -	-	-	4,131 (809,894)
Depreciation and amortization expenses Other expenses	(\$24,357) (\$201,470)				•	- L) (2,573,656)	- , -	- (176)	-) (205)	- 5) (20,572)	- .) -	- (86,082)	- 2) -	- (102,478)	- 3) (1,589,709)	-) -	-	(141,877) (5,883,080)
Income from operational activities	(\$120,002)				7) (\$22,076)	5) (\$982,151)) \$0	(\$176)) (\$205)			(\$43,238)	3) \$0	(\$10,786)	5) (\$1,589,709)) \$0	\$0	
Finance income	\$0	\$0	-	-	678	3 4,959,083	(55,655)	5) -	72,366	64,856	24,358	, -	953,880	53,830	-	-	-	6,073,395
Finance costs Currency exchange effect	\$0 \$0	\$0 \$0 \$0		-	(3,569) -	9) (1,654,239)	21,393	3 - -	-	(424,104) -	(308,583) -	(1,508)	3) (962,411) -	1) (31,157)	-	-	(285,778) 1,356,739	, , , , ,
Pre-tax (loss) income	(\$120,002)	(\$253,986)	(\$313,395)) (\$792,297)	⁷) (\$24,968)	3) \$2,322,693	(\$34,262)	2) (\$176)	\$72,160	(\$379,820)) (\$284,225)	5) (\$44,747)	') (\$8,531)	1) \$11,888	(\$1,589,709)	\$0	\$1,070,961	(\$1,439,377)
Income tax	\$0	\$0	-	-	-	-	-	-	-	-	-	-	-	-	-	-	-	-
Total (loss) income	(\$120,002)	.) (\$253,986)	s) (\$313,395)) (\$792,297)	⁷) (\$24,968)	3) 2,322,693	(\$34,262)	2) (\$176))	(\$379,820)) (\$284,225)	s) (\$44,747)	') (\$8,531)	1) \$11,888	(\$1,589,709)	\$0	\$1,070,961	. (\$368,416)

Fx Note: MXN/USD rate herein sourced from Wall Street Journal as of 5/31/2025.

Case No. 25-10606

Exhibit 3 - Receipts and Disbursements (Unaudited and Subject To Change)

Reporting Period: May 31, 2025

\$ in USD

MXN/USD: 0.051

Receipts and Disbursements	Marineland Leisure, Inc.	Gulf World Marine Park, Inc.	The Dolphin Connection, Inc.	MS Leisure Company	Aquatours Sa De Cv	Controladora Dolphin Sa De Cv	Dolphin Austral Holdings Sa De Cv	Dolphin Capital Company S De RI	Dolphin Leisure, INC	Ejecutivos De Turismo Sustentable	Icarus Investments Holding LLC	Promotora Garrafon Sa De Cv	Triton Investments Holdings LLC	Viajero Cibernetico Sa De Cv	Leisure Investments Holdings LLC	GWMP, LLC	Embassy of the Seas Limited	Consolidated Total
Petition Number	25-10621	25-10623	25-10624	25-10610	25-10618	25-10715	25-10617	25-10615	25-10616	25-10614	25-10612	25-10620	25-10608	25-10619	25-10606	25-10622	25-10818	
Beginning Cash Balance (Bank)	\$4,746	\$84,912	\$12,855	\$4,883	\$50	\$49,887	\$1,183	\$16	\$0	\$2,272	\$310	\$11	\$16,489	\$11,796	\$740,979	\$0	\$4,807	\$935,197
Receipts:																		
Collections	17,665	181,206	202,377	232,433	60,295	2,572,169	25	-	-	3,322	-	-	-	227,589	1,133,604	-	-	4,630,685
DIP Draw	-	-	-	-	-	-	-	-	-	-	-	-	-	-	4,250,000	-	-	4,250,000
Total Receipts	17,665	181,206	202,377	232,433	60,295	2,572,169	25	-	-	3,322	-	-	-	227,589	5,383,604	-	-	8,880,685
Disbursements:																		
Operating Expenses	(10,082)	(8,807)	(148,502)	(165,763) (82 <i>,</i> 455)	(4,067,260)	-	-	-	(740,651)	-	(32,556)	-	(190,482)	(2,382,857)	-	(4,431)	(7,833,845)
Restructuring Fees	-	-	-	-	-	-	-	-	-	-	-	-	-	-	-	-	-	-
Restructuring Professional Fee Escrow	-	-	-	-	-	-	-	-	-	-	-	-	-	-	(3,486,576)	-	-	(3,486,576)
Currency exchange effect	(930)	0	0	-	565	1,025,265	(30) (16)	-	438,065	(310)	10	-	(10,572)	(27,569)	-	(376)	1,424,103
Total Disbursements	(11,013)	(8,806)	(148,502)	(165,763	(81,890)	(3,041,995)	(30) (16)	-	(302,585)	(310)	(32,546)	-	(201,054)	(5,897,001)	-	(4,807)	(9,896,318)
Reconciling Items:																		
Intercompany inflows	-	-	-	-	62,464	1,478,560	-	-	-	655,289	-	32,541	-	135,062	1,129,517	-	-	3,493,433
Intercompany outflows	-	-	-	-	(37,902)	(992,863)	-	-	-	(329,850)	-	-	-	(172,230)	-	-	-	(1,532,845)
Total Reconciling Items	-	-	-	-	24,562	485,697	-	-	-	325,439	-	32,541	-	(37,168)	1,129,517	-	-	1,960,588
Net Cash Flow	11,399	257,311	66,729	71,553	(21,545)	(419,939)	1,178	-	-	(299,263)	(310)	(32,546)	-	26,535	(513,397)	-	(4,807)	(1,015,633)
Ending Cash Balance (Bank)	\$11,39 9	\$257,311	\$66,729	\$71,553	\$3,017	\$65,758	\$1,178	\$0	\$0	\$28,448	\$0	\$7	\$16,489	9 \$1,162	\$1,357,100	\$0	\$0	\$1,880,152

Fx Note: MXN/USD rate herein sourced from Wall Street Journal as of 5/31/2025.

Case No. 25-10606 Exhibit 4 - Bank Accounts Reporting Period: May 31, 2025

\$ in USD MXN/USD: 0.051

Entity	Petition Number	Bank Name	Account Number	Ending Balance (USD)
Aqua Tours, S.A. de C.V.	25-10618	BBVA México, S.A., Institución de Banca Múltiple, Grupo Financiero BBVA México.	****63 50	3,017
Dolphin Austral Holdings, S.A. de C.V.	25-10617	BBVA México, S.A., Institución de Banca Múltiple, Grupo Financiero BBVA México.	****8266	26
Dolphin Austral Holdings, S.A. de C.V.	25-10617	BBVA México, S.A., Institución de Banca Múltiple, Grupo Financiero BBVA México.	****7197	1,152
Dolphin Capital Company, S. de R.L. de C.V.	25-10615 25-10616	BBVA México, S.A., Institución de Banca Múltiple, Grupo Financiero BBVA México.	****0627 ****3130	-
Dolphin Leisure, Inc. Dolphin Leisure, Inc.	25-10616 25-10616	JPMorgan Chase Bank, N.A. PNC Bank, National Association	****3120 ****6754	-
Dolphin Leisure, Inc.	25-10616 25-10616	JPMorgan Chase Bank, N.A.	****8015	-
Ejecutivos de Turismo Sustentable, S.A. de C.V.	25-10614	BBVA México, S.A., Institución de Banca Múltiple, Grupo Financiero BBVA México.	****3589	-
Ejecutivos de Turismo Sustentable, S.A. de C.V.	25-10614	BBVA México, S.A., Institución de Banca Múltiple, Grupo Financiero BBVA México.	****7416	-
Ejecutivos de Turismo Sustentable, S.A. de C.V.	25-10614	BBVA México, S.A., Institución de Banca Múltiple, Grupo Financiero BBVA México.	****7432	-
Ejecutivos de Turismo Sustentable, S.A. de C.V.	25-10614	BBVA México, S.A., Institución de Banca Múltiple, Grupo Financiero BBVA México.	****7491 ****7542	-
Ejecutivos de Turismo Sustentable, S.A. de C.V. Ejecutivos de Turismo Sustentable, S.A. de C.V.	25-10614 25-10614	BBVA México, S.A., Institución de Banca Múltiple, Grupo Financiero BBVA México. Santander	****7513 ****8966	26
Ejecutivos de Turismo Sustentable, S.A. de C.V.	25-10614	BBVA México, S.A., Institución de Banca Múltiple, Grupo Financiero BBVA México.	****3316	1,500
Ejecutivos de Turismo Sustentable, S.A. de C.V.	25-10614	BBVA México, S.A., Institución de Banca Múltiple, Grupo Financiero BBVA México.	****7572	-
Ejecutivos de Turismo Sustentable, S.A. de C.V.	25-10614	BBVA México, S.A., Institución de Banca Múltiple, Grupo Financiero BBVA México.	****7653	-
Ejecutivos de Turismo Sustentable, S.A. de C.V.	25-10614	BBVA México, S.A., Institución de Banca Múltiple, Grupo Financiero BBVA México.	****7734	-
Ejecutivos de Turismo Sustentable, S.A. de C.V.	25-10614	BBVA México, S.A., Institución de Banca Múltiple, Grupo Financiero BBVA México.	****7769	- 26.022
Ejecutivos de Turismo Sustentable, S.A. de C.V. GWMP, LLC	25-10614 25-10622	Santander n/a	****5231	26,922
Icarus Investments Holdings LLC	25-10622 25-10612	JPMorgan Chase Bank, N.A.	****3392	-
Leisure Investments Holdings LLC	25-10606	Flagstar Bank, N.A	****2416	1,356,262
Leisure Investments Holdings LLC	25-10606	JPMorgan Chase Bank, N.A.	****8831	837
Promotora Garrafón, S.A. de C.V.	25-10620	BBVA México, S.A., Institución de Banca Múltiple, Grupo Financiero BBVA México.	****7497	7
Triton Investments Holdings LLC	25-10608	JPMorgan Chase Bank, N.A.	*****1198	16,489
Viajero Cibernético, S.A. de C.V.	25-10619	BBVA México, S.A., Institución de Banca Múltiple, Grupo Financiero BBVA México.	****2823	776
Viajero Cibernético, S.A. de C.V. Viajero Cibernético, S.A. de C.V.	25-10619 25-10619	Scotiabank Inverlat, S.A., Institución de Banca Múltiple, Grupo Financiero Scotiabank Inverlat BBVA México, S.A., Institución de Banca Múltiple, Grupo Financiero BBVA México.	**** 5286 **** 3381	- 386
Viajero Cibernético, S.A. de C.V.	25-10019 25-10619	Scotiabank Inverlat, S.A., Institución de Banca Múltiple, Grupo Financiero Scotiabank Inverlat	****8100	-
Gulf World Marine Park, Inc.	25-10623	Cadence Bank	****2715	257,311
Gulf World Marine Park, Inc.	25-10623	JPMorgan Chase Bank, N.A.	****6288	-
Marineland Leisure, Inc.	25-10621	Bank of America, N.A.	****4212	8,201
Marineland Leisure, Inc.	25-10621	JPMorgan Chase Bank, N.A.	****6380	3,198
MS Leisure Company Inc.	25-10610	Bank of America, N.A.	****8190	70,667
MS Leisure Company Inc. Controladora Dolphin, S.A. de C.V.	25-10610 25-10715	JPMorgan Chase Bank, N.A. BBVA México, S.A., Institución de Banca Múltiple, Grupo Financiero BBVA México.	****6329 ****20 83	886 72
Controladora Dolphin, S.A. de C.V.	25-10715 25-10715	BBVA México, S.A., Institución de Banca Múltiple, Grupo Financiero BBVA México.	****21 34	16
Controladora Dolphin, S.A. de C.V.	25-10715	BBVA México, S.A., Institución de Banca Múltiple, Grupo Financiero BBVA México.	****17 62	622
Controladora Dolphin, S.A. de C.V.	25-10715	BBVA México, S.A., Institución de Banca Múltiple, Grupo Financiero BBVA México.	****15 37	10
Controladora Dolphin, S.A. de C.V.	<i>25-10715</i>	BBVA México, S.A., Institución de Banca Múltiple, Grupo Financiero BBVA México.	****87 45	30
Controladora Dolphin, S.A. de C.V.	<i>25-10715</i>	BBVA México, S.A., Institución de Banca Múltiple, Grupo Financiero BBVA México.	****64 36	3
Controladora Dolphin, S.A. de C.V.	25-10715	BBVA México, S.A., Institución de Banca Múltiple, Grupo Financiero BBVA México.	****48 39	1,051
Controladora Dolphin, S.A. de C.V.	25-10715 25-10715	BBVA México, S.A., Institución de Banca Múltiple, Grupo Financiero BBVA México.	****42 04 ****11 59	55 2
Controladora Dolphin, S.A. de C.V. Controladora Dolphin, S.A. de C.V.	25-10715 25-10715	BBVA México, S.A., Institución de Banca Múltiple, Grupo Financiero BBVA México. BBVA México, S.A., Institución de Banca Múltiple, Grupo Financiero BBVA México.	****80 18	0
Controladora Dolphin, S.A. de C.V.	25-10715	BBVA México, S.A., Institución de Banca Múltiple, Grupo Financiero BBVA México.	****79 84	133
Controladora Dolphin, S.A. de C.V.	25-10715	BBVA México, S.A., Institución de Banca Múltiple, Grupo Financiero BBVA México.	****80 34	7,085
Controladora Dolphin, S.A. de C.V.	<i>25-10715</i>	BBVA México, S.A., Institución de Banca Múltiple, Grupo Financiero BBVA México.	****80 50	844
Controladora Dolphin, S.A. de C.V.	25-10715	Banco Mercantil del Norte, S.A., Institución de Banca Múltiple, Grupo Financiero Banorte.	****13 60	-
Controladora Dolphin, S.A. de C.V.	25-10715	Banco Mercantil del Norte, S.A., Institución de Banca Múltiple, Grupo Financiero Banorte.	****18 43	-
Controladora Dolphin, S.A. de C.V. Controladora Dolphin, S.A. de C.V.	25-10715 25-10715	BANAMEX, S.A.	****2039 ****2004	-
Controladora Dolphin, S.A. de C.V. Controladora Dolphin, S.A. de C.V.	25-10715 25-10715	BANAMEX, S.A. BANAMEX, S.A.	****3355	-
Controladora Dolphin, S.A. de C.V.	25-10715	CI BANCO	****5704	_
Controladora Dolphin, S.A. de C.V.	25-10715	CI BANCO	****2562	-
Controladora Dolphin, S.A. de C.V.	<i>25-10715</i>	INTERCAM	****4545	-
Controladora Dolphin, S.A. de C.V.	25-10715	INTERCAM	****4537	-
Controladora Dolphin, S.A. de C.V.	25-10715	Scotiabank Inverlat, S.A., Institución de Banca Múltiple, Grupo Financiero Scotiabank Inverlat	****9308	-
Controladora Dolphin, S.A. de C.V.	25-10715 25-10715	Banco Santander México, S.A., Institución de Banca Múltiple, Grupo Financiero Santander México.	****6830 ****E63E	1 247
Controladora Dolphin, S.A. de C.V. Controladora Dolphin, S.A. de C.V.	25-10715 25-10715	BBVA México, S.A., Institución de Banca Múltiple, Grupo Financiero BBVA México. BBVA México, S.A., Institución de Banca Múltiple, Grupo Financiero BBVA México.	****5625 ****23 63	1,347 386
Controladora Dolphin, S.A. de C.V.	25-10715 25-10715	BBVA México, S.A., Institución de Banca Múltiple, Grupo Financiero BBVA México.	****22 31	868
Controladora Dolphin, S.A. de C.V.	25-10715	BBVA México, S.A., Institución de Banca Múltiple, Grupo Financiero BBVA México.	****76 96	-
Controladora Dolphin, S.A. de C.V.	25-10715	BBVA México, S.A., Institución de Banca Múltiple, Grupo Financiero BBVA México.	****14 46	93
Controladora Dolphin, S.A. de C.V.	25-10715	BBVA México, S.A., Institución de Banca Múltiple, Grupo Financiero BBVA México.	****14 70	70
Controladora Dolphin, S.A. de C.V.	25-10715	BBVA México, S.A., Institución de Banca Múltiple, Grupo Financiero BBVA México.	****15 19	6,216
Controladora Dolphin, S.A. de C.V.	25-10715 25-10715	BBVA México, S.A., Institución de Banca Múltiple, Grupo Financiero BBVA México.	****15 27	30
Controladora Dolphin, S.A. de C.V. Controladora Dolphin, S.A. de C.V.	25-10715 25-10715	BBVA México, S.A., Institución de Banca Múltiple, Grupo Financiero BBVA México. BBVA México, S.A., Institución de Banca Múltiple, Grupo Financiero BBVA México.	****15 51 ****00 57	10,135 16
Controladora Dolphin, S.A. de C.V. Controladora Dolphin, S.A. de C.V.	25-10715 25-10715	BBVA México, S.A., Institución de Banca Múltiple, Grupo Financiero BBVA México. BBVA México, S.A., Institución de Banca Múltiple, Grupo Financiero BBVA México.	****92 16	48
Controladora Dolphin, S.A. de C.V.	25-10715	Banco Mercantil del Norte, S.A., Institución de Banca Múltiple, Grupo Financiero Banorte.	****39 53	-
Controladora Dolphin, S.A. de C.V.	25-10715	Banco Mercantil del Norte, S.A., Institución de Banca Múltiple, Grupo Financiero Banorte.	****55 16	-
Controladora Dolphin, S.A. de C.V.	25-10715	BANAMEX, S.A.	****2 519	-
Controladora Dolphin, S.A. de C.V.	25-10715	INTERCAM	****4511	-
Controladora Dolphin, S.A. de C.V.	25-10715 25-10715	Scotiabank Inverlat, S.A., Institución de Banca Múltiple, Grupo Financiero Scotiabank Inverlat	****8568 ****	-
Controladora Dolphin, S.A. de C.V.	25-10715 25-10715	Banco Santander México, S.A., Institución de Banca Múltiple, Grupo Financiero Santander México.	****2971 ****E921	-
Controladora Dolphin, S.A. de C.V.	25-10715 25-10715	Cibanco RRVA Mévico S A Institución de Ranca Múltiple, Grupo Financiaro RRVA Mévico	****5821 ****6847	- 1 272
Controladora Dolphin, S.A. de C.V. Controladora Dolphin, S.A. de C.V.	25-10715 25-10715	BBVA México, S.A., Institución de Banca Múltiple, Grupo Financiero BBVA México. PNC Bank, National Association	****7124	1,273 35,352
Embassy of the Seas Limited	25-10713 25-10818	PNC Bank, National Association	****5741	-
Embassy of the Seas Limited	25-10818	Wise Business	****1128	-
The Dolphin Connection, Inc.	25-10624	Bank of America, N.A.	****3252	66,567
	25 40624	JPMorgan Chase Bank, N.A.	****7720	90
The Dolphin Connection, Inc. The Dolphin Connection, Inc.	25-10624 25-10624	JPMorgan Chase Bank, N.A.	****3900	72