# UNITED STATES BANKRUPTCY COURT

_	DISTRICT OF Delaware						
In Re. Fisker TN, LLC	§	Case No. 24-11391	_				
	§	I I C N 24 11200					
Debtor(s)		Lead Case No. <u>24-11390</u>	-				
,,	· ·						
Monthly Operating Repo	Petition Date: 06/19/2024  Industry Classification: 4  de: Accrual Basis • Cash Bas	Chapter 11					
Reporting Period Ended: 10/16/2024		Petition Date: 06/19/2024					
Months Pending: 4		Industry Classification: 4 4 1 0	]				
Reporting Method:	Accrual Basis •	Cash Basis					
Debtor's Full-Time Employees (current)	):	0					
Debtor's Full-Time Employees (as of da	ate of order for relief):	0					
Statement of cash receipts and of Balance sheet containing the su Statement of operations (profit Accounts receivable aging Postpetition liabilities aging Statement of capital assets Schedule of payments to profes Schedule of payments to inside All bank statements and bank receivable.	disbursements mmary and detail of the assets, or loss statement)  sionals esconciliations for the reporting	liabilities and equity (net worth) or deficit					
/s/ Justin R. Alberto Signature of Responsible Party 11/21/2024 Date		Justin R. Alberto Printed Name of Responsible Party 500 Delaware Ave Suite 1410 Wilmington, DE 19801					
		Address					

STATEMENT: This Periodic Report is associated with an open bankruptcy case; therefore § 1320.4(a)(2) applies.



Pa	rt 1: Cash Receipts and Disbursements	<b>Current Month</b>	Cumulative
a.	Cash balance beginning of month	\$56,888	
b.	Total receipts (net of transfers between accounts)	\$0	\$62,263
c.	Total disbursements (net of transfers between accounts)	\$56,888	\$63,279
d.	Cash balance end of month (a+b-c)	\$0	
e.	Disbursements made by third party for the benefit of the estate	\$0	\$0
f.	Total disbursements for quarterly fee calculation (c+e)	\$56,888	\$63,279
	rt 2: Asset and Liability Status ot generally applicable to Individual Debtors. See Instructions.)	<b>Current Month</b>	
a.	Accounts receivable (total net of allowance)	\$0	
b.	Accounts receivable over 90 days outstanding (net of allowance)	\$0	
c.	Inventory (Book C Market C Other (attach explanation))	\$0	
d	Total current assets	\$0	
e.	Total assets	\$0	
f.	Postpetition payables (excluding taxes)	\$0	
g.	Postpetition payables past due (excluding taxes)	\$0	
h.	Postpetition taxes payable	\$0	
i.	Postpetition taxes past due	\$0	
j.	Total postpetition debt (f+h)	\$0	
k.	Prepetition secured debt	\$0	
1.	Prepetition priority debt	\$0	
m.	Prepetition unsecured debt	\$0	
n.	Total liabilities (debt) (j+k+l+m)	\$0	
0.	Ending equity/net worth (e-n)	\$0	
Pa	rt 3: Assets Sold or Transferred	<b>Current Month</b>	Cumulative
a.	Total cash sales price for assets sold/transferred outside the ordinary		
	course of business		\$0
b.	Total payments to third parties incident to assets being sold/transferred outside the ordinary course of business	\$0	\$0
c.	Net cash proceeds from assets sold/transferred outside the ordinary		
	course of business (a-b)	\$0	\$0
	rt 4: Income Statement (Statement of Operations) ot generally applicable to Individual Debtors. See Instructions.)	<b>Current Month</b>	Cumulative
a.	Gross income/sales (net of returns and allowances)	\$0	_
b.	Cost of goods sold (inclusive of depreciation, if applicable)	\$0	
c.	Gross profit (a-b)	\$0	
d.	Selling expenses	\$0	
e.	General and administrative expenses	\$0	
f.	Other expenses	\$0	
g.	Depreciation and/or amortization (not included in 4b)	\$0	
h.	Interest	\$0	
i.	Taxes (local, state, and federal)	\$0	
j.	Reorganization items	\$0	
k.	Profit (loss)		\$0

			Approved Current Month	Approved Cumulative	Paid Current Month	Paid Cumulativ
Debto	r's professional fees & expenses (bank	ruptcy) Aggregate Total	Current Worth	Cumulative	TVIOITII	Cumulativ
	ed Breakdown by Firm	7 . 77 88 8				
	Firm Name	Role	-			
i						
ii						
iii						
iv						
v						
vi						
vii						
viii						
ix						
X						
xi						
xii						
xiii						
xiv						
XV						
xvi						
xvii						
xviii						
xix						
XX						
xxi						
xxii						
xxiii						
xxiv						
xxv						
xxvi						
xxvii						
xxvii	i					
xxix						
xxx						
xxxi						
xxxii						
xxxii	i					
xxxiv	,					
xxxv						
xxxvi						

xxxvii			
xxxvii			
xxxix			
xl			
xli			
xlii			
xliii			
xliv			
xlv			
xlvi			
xlvii			
xlviii			
xlix			
1			
li			
lii			
liii			
liv			
lv			
lvi			
lvii			
lviii			
lix			
lx			
lxi			
lxii			
lxiii			
lxiv			
lxv			
lxvi			
lxvii			
lxviii			
lxix			
lxx			
lxxi lxxii			
lxxiii			
lxxiv			
lxxv			
lxxvi			
lxxvii			
lxxvii			

# Case 24-11390-TMH Doc 808 Filed 11/21/24 Page 5 of 20

Debtor's Name Fisker TN, LLC Case No. 24-11391 lxxix lxxx lxxxi lxxxii lxxxii lxxxiv lxxxv lxxxv: lxxxv lxxxv lxxxix хc xci xcii xciii xciv xcv xcvi xcvii xcviii xcix С ci Paid Current Paid Approved Approved Current Month Cumulative Month Cumulative Debtor's professional fees & expenses (nonbankruptcy) Aggregate Total b. Itemized Breakdown by Firm Firm Name Role ii iii iv vi vii viii ix X хi xii

xiii xiv

xv			
xvi			
xvii			
xviii			
xix			
xx			
xxi			
xxii			
xxiii			
xxiv			
xxv			
xxvi			
xxvii			
xxviii			
xxix			
XXX			
xxxi			
xxxii			
xxxiii			
xxxiv			
xxxv			
xxxvi			
xxxvii			
xxxvii			
xxxix			
xl			
xli			
xlii			
xliii			
xliv			
xlv			
xlvi			
xlvii			
xlviii			
xlix			
1			
li			
lii			
liii			
liv			
lv			
lvi			

lvii			
lviii			
lix			
lx			
lxi			
lxii			
lxiii			
lxiv			
lxv			
lxvi			
lxvii			
lxviii			
lxix			
lxx			
lxxi			
lxxii			
lxxiii			
lxxiv			
lxxv			
lxxvi			
lxxvii			
lxxvii			
lxxix			
lxxx			
lxxxi			
lxxxii			
lxxxii			
lxxxiv			
lxxxv			
lxxxvi			
lxxxvi			
lxxxvi			
lxxxix			
xc			
xci			
xcii			
xciii			
xciv			
xcv			
xcvi			
xcvii			
xcviii			

# Case 24-11390-TMH Doc 808 Filed 11/21/24 Page 8 of 20

Debtor's	s Name	Fisker TN, LLC			1		
	xcix						
	c						
c.	All pr	ofessional fees and expenses (de	btor & committees)	\$0	\$0	\$0	\$0

Pa	rt 6: Postpetition Taxes	Curr	ent Month	Cumulative
a.	Postpetition income taxes accrued (local, state, and federal)		\$0	\$0
b.	Postpetition income taxes paid (local, state, and federal)		\$0	\$0
c.	Postpetition employer payroll taxes accrued		\$0	\$0
d.	Postpetition employer payroll taxes paid		\$0	\$0
e.	Postpetition property taxes paid		\$0	\$0
f.	Postpetition other taxes accrued (local, state, and federal)		\$0	\$0
g.	Postpetition other taxes paid (local, state, and federal)		\$0	\$0
Pa	rt 7: Questionnaire - During this reporting period:			
a.	Were any payments made on prepetition debt? (if yes, see Instructions)	Yes 🔿	No 💿	
b.	Were any payments made outside the ordinary course of business without court approval? (if yes, see Instructions)	Yes 🔿	No 💿	
c.	Were any payments made to or on behalf of insiders?	Yes 🔿	No 💿	
d.	Are you current on postpetition tax return filings?	Yes •	No 🔘	
e.	Are you current on postpetition estimated tax payments?	Yes •	No 🔘	
f.	Were all trust fund taxes remitted on a current basis?	Yes •	No 🔘	
g.	Was there any postpetition borrowing, other than trade credit? (if yes, see Instructions)	Yes 🔿	No 💿	
h.	Were all payments made to or on behalf of professionals approved by the court?	Yes 🔿	No N/A •	
i.	Do you have: Worker's compensation insurance?	Yes 💿	No 🔿	
	If yes, are your premiums current?	Yes •	No O N/A O	(if no, see Instructions)
	Casualty/property insurance?	Yes •	No 🔘	
	If yes, are your premiums current?	Yes •	No O N/A O	(if no, see Instructions)
	General liability insurance?	Yes •	No 🔘	
	If yes, are your premiums current?	Yes •	No O N/A O	(if no, see Instructions)
j.	Has a plan of reorganization been filed with the court?	Yes •	No 🔘	
k.	Has a disclosure statement been filed with the court?	Yes •	No 🔘	
1.	Are you current with quarterly U.S. Trustee fees as set forth under 28 U.S.C. § 1930?	Yes •	No 🔿	

#### Case 24-11390-TMH Doc 808 Filed 11/21/24 Page 9 of 20

Debtor's Name Fisker TN, LLC Case No. 24-11391 Part 8: Individual Chapter 11 Debtors (Only) Gross income (receipts) from salary and wages \$0 a. \$0 Gross income (receipts) from self-employment b. \$0 Gross income from all other sources c. Total income in the reporting period (a+b+c)\$0 d. \$0 Payroll deductions e. \$0 f. Self-employment related expenses Living expenses \$0 g. All other expenses \$0 h. \$0 Total expenses in the reporting period (e+f+g+h) i. Difference between total income and total expenses (d-i) \$0 j. \$0 List the total amount of all postpetition debts that are past due k. Yes ( No ( Are you required to pay any Domestic Support Obligations as defined by 11 1. U.S.C § 101(14A)? Yes O No O N/A • If yes, have you made all Domestic Support Obligation payments? **Privacy Act Statement** 28 U.S.C. § 589b authorizes the collection of this information, and provision of this information is mandatory under 11 U.S.C. §§ 704, 1106, and 1107. The United States Trustee will use this information to calculate statutory fee assessments under 28 U.S.C. § 1930(a)(6). The United States Trustee will also use this information to evaluate a chapter 11 debtor's progress through the bankruptcy system, including the likelihood of a plan of reorganization being confirmed and whether the case is being prosecuted in good faith. This information may be disclosed to a bankruptcy trustee or examiner when the information is needed to perform the trustee's or examiner's duties or to the appropriate federal, state, local, regulatory, tribal, or foreign law enforcement agency when the information indicates a violation or potential violation of law. Other disclosures may be made for routine purposes. For a discussion of the types of routine disclosures that may be made, you may consult the Executive Office for United States Trustee's systems of records notice, UST-001, "Bankruptcy Case Files and Associated Records." See 71 Fed. Reg. 59,818 et seq. (Oct. 11, 2006). A copy of the notice may be obtained at the following link: http:// www.justice.gov/ust/eo/rules regulations/index.htm. Failure to provide this information could result in the dismissal or conversion of your bankruptcy case or other action by the United States Trustee. 11 U.S.C. § 1112(b)(4)(F). I declare under penalty of perjury that the foregoing Monthly Operating Report and its supporting documentation are true and correct and that I have been authorized to sign this report on behalf of the estate. /s/ Matthew Dundon Matthew Dundon Signature of Responsible Party Printed Name of Responsible Party


11/21/2024

Date


Title

Liquidating Trustee of the Fisker Liquidating Trust


Debtor's Name Fisker TN, LLC Case No. 24-11391




PageOnePartOne



PageOnePartTwo




PageTwoPartOne




PageTwoPartTwo

Debtor's Name Fisker TN, LLC Case No. 24-11391



Bankruptcy1to50




Bankruptcy51to100


NonBankruptcy1to50

NonBankruptcv51to100

Debtor's Name Fisker TN, LLC Case No. 24-11391



PageThree



PageFou

# IN THE UNITED STATES BANKRUPTCY COURT FOR THE DISTRICT OF DELAWARE

In re:	Chapter 11
FISKER INC., et al., <sup>1</sup>	Case No. 24-11390 (TMH)
Debtors.	(Jointly Administered)

## MONTHLY OPERATING REPORT FOR THE PERIOD OF OCTOBER 1, 2024 THROUGH OCTOBER 16, 2024 GLOBAL NOTES, STATEMENTS OF LIMITATIONS AND DISCLAIMERS REGARDING THE DEBTORS' MONTHLY OPERATING REPORTS

On June 17, 2024, and June 19, 2024, each of Fisker Group Inc., Fisker Inc., Fisker TN LLC, Terra Energy Inc., Blue Current Holding LLC and Platinum IPR LLC (each a "Debtor", and collectively, the "Debtors") filed voluntary petitions for relief under Chapter 11 of the United States Bankruptcy Code (the "Bankruptcy Code"). These cases are administered under the following Case Numbers 24-11377, 24-11390, 24-11391, 24-11392, 24-11393 and 24-11394 before the Honorable Thomas M. Horan in the United States Bankruptcy Court for the District of Delaware (the "Court"). On October 16, 2024, the United States Bankruptcy Court for the District of Delaware (the "Bankruptcy Court") entered the Findings of Fact, Conclusions of Law, and Order, Approving Disclosure Statement on a Final Basis, Confirming the Debtors' Joint Chapter 11 Plan of Liquidation, and Granting Related Relief [D.I. 722] (the "Confirmation Order"), pursuant to which the Bankruptcy Court approved and confirmed the Combined Disclosure Statement and Chapter 11 Plan of Liquidation of Fisker Inc. and Its Debtor Affiliates [D.I. 713], dated October 15, 2024. The Debtors emerged from bankruptcy on October 17, 2024, and the assets are in two liquidating trusts. Each Debtor has filed its own Monthly Operating Report ("MOR"), but these notes are combined and include separate notations for each Debtor where applicable.

Basis of Presentation – The Debtors are filing these MORs solely for the purposes of complying with the reporting requirements applicable in their respective Chapter 11 Cases. The financial information contained herein is presented on a preliminary and unaudited basis, remains subject to adjustments, and may not comply in all material respects with generally accepted accounting principles in the United States of America ("U.S. GAAP"). This MOR should not be relied on by any person for information relating to the Debtors' future financial conditions, events, or performance. The financial information has been derived from the Debtors' books and records. This information, however, has not been subject to certain procedures that typically would be applied to financial information in accordance with U.S. GAAP, which procedures could yield

The debtors and debtors in possession in these chapter 11 cases, along with the last four digits of their respective employer identification numbers or Delaware file numbers, are as follows: Fisker Inc. (0340); Fisker Group Inc. (3342); Fisker TN LLC (6212); Blue Current Holding LLC (6668); Platinum IPR LLC (4839); and Terra Energy Inc. (0739). The address of the debtors' corporate headquarters was 14 Centerpointe Drive, La Palma, CA 90623.

materially different financial information. The information furnished in this report primarily includes normal recurring adjustments, but it does not include all adjustments that typically would be made for financial statements prepared in accordance with U.S. GAAP, including certain tax-related or other required adjustments. The results of operations contained herein may not necessarily be indicative of expected results for any other period or for the full year and may not necessarily reflect the combined results of operations and financial position of the Debtors in the future. The financial statements of the Debtors' non-debtor affiliates have not been included in the MOR.

As disclosed in the Amended Declaration of John C. DiDonato as Chief Restructuring Officer of the Debtors in Support of Debtors' Chapter 11 Proceedings and First Day Pleadings [D.I. 289] (the "DiDonato First Day Declaration"), the Debtors are undertaking an orderly liquidation of its remaining assets.

**Vehicle Inventory Held for Sale** – Vehicle inventory held for sale to the fleet buyer are stated at their net realizable value for future sales to fleet buyer.

**Liabilities Subject to Compromise** - Liabilities subject to compromise ("**LSTC**") have been reported at the amounts recorded on the Debtors' books and records as of the date of the MOR. The amounts classified as LSTC in the financial statements included herein are preliminary and may be subject to future adjustments depending on developments with respect to, among other things: disputed claims; determinations of the secured status of certain claims; the values of any collateral securing such claims; rejection of executory contracts; reconciliation of claims; and other events.

**Reservation of Rights** – Given the complexity of the Debtors' businesses, inadvertent errors, omissions, or over-inclusion of amounts may have occurred. Accordingly, the Debtors hereby reserve all their rights to dispute the validity, status, enforceability, or executory nature of any claim amount, representation, or other statement in this MOR. The Debtors reserve the right to amend or supplement this MOR, if necessary, but are under no obligation to do so.

**Reporting Period** – Unless otherwise noted herein, this MOR generally reflects the Debtors' books and records and financial activity occurring during the applicable reporting period. Except as otherwise noted, no adjustments have been made for activity occurring after the close of the reporting period.

**Specific MOR Disclosures** – Fisker Group Inc. employee count included 43 full time employees as of October 16, 2024. Fisker Inc., Fisker TN LLC, Terra Energy Inc., Blue Current Holding LLC and Platinum IPR LLC workforces are employed by Debtor Fisker Group, Inc and disclosed on the Fisker Group Inc. MOR.

**Supporting Documentation** – Statement of capital assets: please see the Debtors' balance sheets for information regarding capital assets.

All bank statements and bank reconciliations for the reporting period: each of the Debtors affirms that it has received and reconciled the monthly bank statements for all open and active bank accounts as of October 16, 2024.

#### Notes to Part 1: Cash Receipts and Disbursements and MOR Cash Flow attachment:

The cash flow presented for Fisker Group, Inc. is for the period of October 1, 2024 through October 16, 2024. The cash balance end of month included in "Part 1: Cash Receipts and Disbursements" reflects cash for the 16 days ended on October 16, 2024. The cash balance in the Balance Sheet attachment reflects cash as of October 16, 2024.

### Notes to MOR Part 2: Accounts receivable over 90 days outstanding (net of allowance):

Amounts listed reflect net receivables: the Debtors specifically apply by customer an allowance to the balances outstanding if it is determined that the outstanding balance is uncollectable. Total allowance as of October 16, 2024, amounts to approximately \$1,106,000.

#### Notes to MOR Part 2: Postpetition debt (j):

Postpetition estimates of accounts payable include an estimate relating to consumption of post-petition services pursuant to various ongoing contracts. These contracts may have quarterly or annual payment cycles. However, for the purposes of the MOR, the liability accrual reflects a charge equal to thirty (30) days of average activity. Given the quarterly or monthly contract cadence, the potential post-petition liability may be higher than a one-month run rate should the Debtors not reject or assign the contract before its renewal date.

#### Notes to MOR Part 2: Prepetition debt (k, l, m):

The Debtors have made a diligent effort to include all prepetition debt and trade claims however, the Debtors cannot warrant the accuracy and completeness of the amounts(s). The ultimate amount of the Debtors' liabilities is undetermined at this time. The amounts currently classified are preliminary, subject to future adjustments and may be settled for greater or lesser amounts depending on court actions, further developments, determinations of the security status of certain claims, the values of any collateral securing such claims, rejection of executory contracts, continued reconciliation, or other events. In addition, the allocation between prepetition and post-petition may change.

#### **Notes to MOR Part 3:**

Vehicle sales reflected in Part 3 are those sold pursuant to the Debtors' *Motion for Entry of an Order (I) Authorizing and Approving the Sale of Certain of the Debtors' Assets Free and Clear of Liens, Claims, Encumbrances and Interests, (II) Authorizing the Debtors to Enter Into and Perform Under the Fleet Sales Agreement, and (III) Granting Related Relief* [D.I. 110] ("Fleet Sales Motion") which was approved on July 18, 2024 [D.I. 243] (the "Fleet Sales Order").

#### **Notes to MOR Part 4 Income Statement:**

Vehicle sales in the Income Statement Part 4.a. include the sales approved under the Fleet Sales Order.

Accrued Professional Fees relating to the Chapter 11 process are reflected on Part 4.j., reorganization items.

#### **Notes to MOR Part 7a:**

The Debtors have issued payments on pre-petition obligations pursuant to certain interim and/or final first day orders.

#### **Notes to MOR Part 7i:**

All of the Debtors are covered by the same insurance policies.

#### **Notes to MOR Balance Sheet attachment:**

#### **Secured and Unsecured Debt:**

As of October 16, 2024, Debtor Fisker Inc. had approximately \$173.6M of pre-petition senior secured debt excluding accrued interest which reflects a reduction based on a cash sweep by the senior secured lender from non-Debtor accounts in June and July 2024. Pursuant to the *Settlement Term Sheet* [D.I. 479-1] (the "**Settlement Term Sheet**") the amount to be allowed in any plan of liquidation in relation to the pre-petition senior secured debt is an aggregate principal amount of \$186.05M plus accrued and unpaid interest, fees and expenses as defined in the Settlement Term Sheet.

#### **Intangible Assets:**

Given the significant uncertainty regarding Debtor Fisker Group Inc.'s intangible assets, the Debtors have not attributed a value to these assets.

#### **Regulatory Credits:**

The Debtors may be eligible for tradable credits under various regulations related to zeroemission vehicles. These assets are contingent in nature and any asset value will not be recognized until eligibility and ability to trade is sufficiently established. No asset value for such credits is reflected in the Debtors' October 16, 2024 balance sheet.

Fisker Inc., et al Statement of Cash Receipts and Disbursements (In 000's of USD)

**Lead Case: 24-11390**To be viewed in conjunction with accompanying Global Notes

( 666 5 6) 662)	Fisker Group Inc.		Fisker Inc	Fisker TN LLC		Terr	a Energy Inc.	Platinum IPR LLC	Blue Current Holding LLC			Total
	10/01/24	4 - 10/16/24	10/01/24 - 10/16/24	10/01/	24 - 10/16/24	10/01	/24 - 10/16/24	10/01/24 - 10/16/24	10/	01/24 - 10/16/24	10/01	/24 - 10/16/24
Operating Receipts												
Receipts from Customers	\$	1,156									\$	1,156
Intercompany receipts		58										58
Total Receipts	\$	1,214	\$ -	\$	-	\$	-	\$ -	\$	-	\$	1,214
Operating Disbursements												
Employee Payroll & Benefits	\$	(2,257)									\$	(2,257)
Expenses/Travel		(18)										(18)
Vendor Disbursements		(683)										(683)
Intercompany disbursments					(57)		(1)					(58)
Total Operating Disbursements	\$	(2,958)	\$ -	\$	(57)	\$	(1)	\$ -	\$	-	\$	(3,016)
Operating Cash Flow	\$	(1,744)	\$ -	\$	(57)	\$	(1)	\$ -	\$	-	\$	(1,802)
Non Operating Disbursements												
Restructuring Related	\$	(15,332)									\$	(15,332)
Senior Note Holder Fees		(2,700)										(2,700)
Liqudating Trust		(5,726)										(5,726)
Debtors/Creditors		(6,598)										(6,598)
US Trustee Fees		(149)										(149)
Total Non Operating Disbursements	\$	(30,505)	\$ -	\$	-	\$	-	\$ -	\$	-	\$	(30,505)
Net Cash Flow / (Deficit)	\$	(32,249)	\$ -	\$	(57)	\$	(1)	\$ -	\$	-	\$	(32,307)
Beginning cash	\$	39,528		\$	57	\$	1					39,586
Cash flow		(32,249)	-		(57)		(1)	-		-		(32,307)
Ending Cash Balance	\$	7,279	\$ -	\$	-	\$	-	\$ -	\$	-	\$	7,279
Less Restricted / Trapped Cash:												
Cash Collateralized LCs	\$	(6,070)									\$	(6,070)
Deposits Relating to Imperfected Liens		(1,020)										(1,020)
Ending Total Cash, Unrestricted	\$	189	\$ -	\$	-	\$	-	\$ -	\$	-	\$	189
									_		_	

Fisker Inc., et al List of Bank Accounts and Balances As of Oct 16, 2024 (In 000's of USD)

To be viewed in conjunction with accompanying Global Notes

Lead Case: 24-11390

7,279

Bank	Currency	Entity	A/C no. (Last 4 Digits)	Account Name	10/16/2024
JP Morgan Chase	USD	Fisker Group Inc.	8333	US Revenue - 8333	\$ -
JP Morgan Chase	USD	Fisker Group Inc.	8759	Restricted - MM - L/C - 8759	6,070
JP Morgan Chase	USD	Fisker Group Inc.	9867	Checking - Corporate - 9867	12
JP Morgan Chase	USD	Fisker Group Inc.	2188	MM - Chase Auto - 2188	1,020
JP Morgan Chase	USD	Fisker Group Inc.	6539	Checking - Payroll - 6539	132
JP Morgan Chase	USD	Fisker Group Inc.	7809	MM - Corporate - 7809	45
JP Morgan Chase	USD	Fisker TN LLC	7106	Fisker TN LLC - 7106	-
JP Morgan Chase	USD	Fisker Group Inc.	8759	MM - L/C - 8759	-
JP Morgan Chase	USD	Fisker Group Inc.	7965	MM - Reserved Cars - 7965	
JP Morgan Chase	USD	Fisker Group Inc.	4563	Prime MM fund - 4563	-
JP Morgan Chase	USD	Terra Energy Inc.	9856	Terra - 9856	-
JP Morgan Chase	USD	Fisker Group Inc.	9933	Checking - Reserved Cars - 9933	0

Fisker Inc., et al Income Statement (In 000's of USD)

To be viewed in conjunction with accompanying Global Notes

Lead Case: 24-11390

10/01/2024 - 10/16/2024

	Fisk	Fisker Group, Inc		Fisker Inc		Fisker TN, LLC		Terra Energy, LLC		Platinum IPR LLC		Blue Current Holding LLC		Total	
Revenue	\$	1,004	\$	-	\$	-	\$	-	\$	_	\$	_	\$	1,004	
Cost of goods sold		(712)		-		-		-		-		-		(712)	
Gross (loss)/profit	\$	292	\$	-	\$	-	\$	-	\$	-	\$	-	\$	292	
General and administrative		(1,090)		-		-		-		-		-		(1,090)	
(Loss)/profit from operations	\$	(798)	\$	-	\$	-	\$	-	\$	-	\$	-	\$	(798)	
Other (expense)/income		(2,700)		-		-		-		-		-		(2,700)	
Reorganization items		(2,748)		-		-		-		-		-		(2,748)	
Total other (expense)/income	\$	(5,448)	\$	-	\$	-	\$	-	\$	-	\$	-	\$	(5,448)	
(Loss)/profit before income taxes		(6,246)		-		-		-		-		-		(6,246)	
Net (loss)/profit	\$	(6,246)	\$	-	\$	-	\$	-	\$	-	\$	-	\$	(6,246)	

Fisker Inc., et al Balance Sheet As of October 16, 2024 (In 000's of USD) Lead Case: 24-11390

To be viewed in conjunction with accompanying Global Notes

	Fi	isker Group, Inc.	F	isker Inc.	isker I, LLC	erra gy Inc.	tinum R LLC		Current ling LLC		Total
ASSETS											
Current assets:											
Cash and cash equivalents	\$	176	\$	-	\$ -	\$ -	\$ -	\$	-	\$	176
Restricted cash		7,103		-	-	-	-		-		7,103
Inventory		570		-	-	-	-		-		570
Accounts Receivable		201		-	-	-	-		-		201
Prepaid expenses and other current assets		5,886		-	-	-	-		-		5,886
Intercompany receivable		1,682,608		-	-	-	-		-		1,682,608
Total current assets	\$	1,696,544	\$	-	\$ -	\$ -	\$ -	\$	-	\$	1,696,544
Non-current assets :											
Property and equipment, net	\$	0	\$	-	\$ -	\$ -	\$ -	\$	-	\$	0
Right-of-use asset, net		0		-	-	-	-		-		0
Other noncurrent assets		15,411		-	-	-	-		-		15,411
Total non-current assets	\$	15,411	\$	-	\$ -	\$ -	\$ -	\$	-	\$	15,411
TOTAL ASSETS	\$	1,711,955	\$	-	\$ -	\$ -	\$ -	\$	-	\$	1,711,955
LIABILITIES AND STOCKHOLDERS' EQUITY  Pre-Petition Liabilities											
AP & Accruals	\$	(58,706)	\$	-	\$ _	\$ -	\$ -	\$	_	\$	(58,706)
Accrued Interest		-		(20,537)	-	-	-	•	-	-	(20,537)
Lease		-		-	_	-	-		-		-
Convertible Notes		-		(836,661)	-	-	-		-		(836,661)
Other		(848,815)		(12,842)	-	(2)	-		-		(861,659)
	\$	(907,521)	\$	(870,040)	\$ -	\$ (2)	\$ -	\$	-	\$	(1,777,563)
Post-Petition Liabilities											
AP & Accruals	\$	(4,211)	\$	-	\$ -	\$ -	\$ -	\$	-	\$	(4,211)
Taxes		(1)		-	-	-	-		-		(1)
Other		-		-	-	(3)	-		-		(3)
	\$	(4,212)	\$	-	\$ -	\$ (3)	\$ -	\$	-	\$	(4)
Total liabilities		(911,733)		(870,040)	-	(5)	-		-		(1,781,778)
			¢	_	\$ _	\$ -	\$ -	\$	_	\$	(2,262,709)
Share capital	\$	(2,262,709)	Y								(-,,
	\$	(2,262,709) 1,462,487	Υ 	870,040	 -	 5			-		2,332,532
Share capital Retained earnings Total stockholders' (equity) / deficit	\$ 	,			 -	5 5	 -		-		